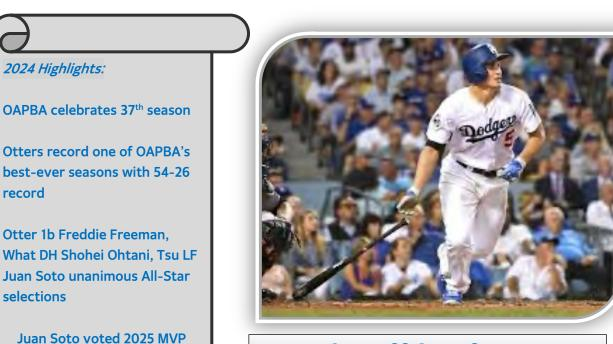
ORLANDO APBA ASSOCIATION 2024 YEARBOOK

OTTERS BEAT TSUNAMIS FOR '24 TITLE

JONATHAN STILWELL WINS FIFTH LEAGUE CHAMPIONSHIP



OTTERS SS COREY SEAGER 2024 WORLD SERIES MVP



2024 Highlights:

record

selections

Tsunami OF Juan Soto 2024 OAPBA MVP



Otter P Zac Gallen 2024 Cy Young winner

2024 OAPBA YEARBOOK TABLE OF CONTENTS

- 2 Table of Contents
- 3 Final 2024 Standings
- 4-6 2024 season overview, first and second half races summary
- 7-12 2024 OAPBA World Series
- 13 2024 All-Star team
- 14-17 Individual team reports
- 18-19 2023 season notes
- 20-23 Leaders, batting, pitching
- 24-30 2024 statistics; league, team, individual
- 31-32 2024 Trade Log, 2024 draft
- 33-35 2024 season highlights
- 36-42 2024 scores, series summaries
- 43 OAPBA champions, 1988-202s



2024 Final Standings

First Half 2024

Tsunamis	25-15	.625	
Otters	22-18	.550	3
Whatevers	22-18	.550	3
Taz Devils	19-21	.475	6
Beefers	12-28	.300	13

Second Half 2024

Otters	32-8	.800	
Tsunamis	20-20	.500	12
Taz Devils	18-22	.450	14
Whatevers	15-25	.375	17
Beefers	15-25	.375	17

Cumulative Standings 2024

Otters	54-26	.675	
Tsunamis	45-35	.563	9
Taz Devils	37-43	.463	17
Whatevers	37-43	.463	17
Beefers	27-53	.338	27

Most Valuable Player: Pitcher of Year: Reliever of Year:

OAPBA 2024 team vs. team results

Team	Otters	Tsunamis	Taz Devils	Whatevers	Beefers	Total
Otters		13	16	11	14	54
Tsunamis	7		8	13	17	45
Taz Devils	4	12		9	12	37
Whatevers	9	7	11		10	37
Beefers	6	3	8	10		29
Total	26	35	43	43	53	

Otters once again rule the roost; win fifth championship highlighted by incredible second half run

Jonathan Stilwell's Otters, viewed as the odds-on favorite to win the 2024 OAPBA title, but it wasn't the easy road that was forecast.

The Otters finished tied for second in the first half with a 22-18 record, but roared to life in the second half, recording an extraordinary 32-8 highlighted by a 17-game win streak that was the second longest win streak in league history.



In the '24 World Series, the Otters faced off with Craig Dolan's Tsunamis and won in seven games, taking the finale 6-5 with a clutch ninth inning performance by Corbin Carroll, who tied the game with two out in the bottom of the ninth and set the stage for a game-winning RBI single by longtime Otter great Freddie Freeman to drive in the winning run.

The Otters 2024 title was the fifth overall for the team and the fifth for Stilwell, who has managed the team since formation in 2011.

For the Tsunamis, it was yet another season ending in heartbreak; their third World Series loss in the past four seasons. The Asians previously were swept in the World Series by the Otters in 2020, lost to the Beefers 4-1 in 2021 in the earlier two World Series setbacks. Prior to Dolan's assumption of management of the franchise, the team had participated in only one World Series, in 2006, losing to Dave Larson's Taz Devils in six games.

OAPBA's 37th season once again set a record for the longest in OAPBA history, starting with a series between the Beefers and Taz Devils on **Monday, March 25** and not ending until **Saturday, Jan. 26, 2025,** a total of 307 days, four days longer than the 2023 season, which took 303 days to play out.

Craig's Asian Tsunamis captured the first half title with a 25-15 record, finishing three games in front of Walt Taylor's defending champion Whatevers (22-18) and the Otters (22-18).

The second half belong totally to the Otters. After a 5-3 start, the Otters caught fire, winning nine of their next ten before Devils lefty Clayton Kershaw combined with the Devils bullpen to blank the Otters 3-0. After winning four more in a row before a 9-2 setback from the cellar-dwelling Beefers, **the Otters won their next 17 games in a row** before dropping both ends of their home-and-away series to the Whatevers to end the half. When the dust cleared from the wreckage, the Otters had won the second half by an astounding 12 games with the Tsunamis, at 20-20, finishing second.

2024 Rule updates

- 1. Outfielder use was expanded to allow OFs to play their total pro-rated games in any OF position they played, using a 20 percent requirement to qualify for the unlimited play at qualified OF positions.
- 2. Minor modifications were made for the use of blowout relievers and the employment of relief pitchers as starting pitchers.
- 3. The entire Rule Book was overhauled and updated to include all recent rules modifications and rules adopted in the past four years.

2024 Draft

The 2024 draft was held on Saturday, March 2, once again conducted at the Winter Park Public Library. The first-round picks in the 2024 draft:

OF Julio Rodriguez, Sea
IF Gunnar Henderson, Balt
C Adley Rutschman, Balt
P George Kirby, Sea
SS Bobby Witt, KC



The Beefers selected CF **Julio Rodriguez** as the first pick in the '24 draft. Rodriguez had a solid season for the last-place Beefs, hitting .253 with 13 homers while serving as the team's leadoff batter.

2024 First Half: Tsunamis once again capture first half title



Craig Dolan's Tsunamis got off to a fast start in the first half and were able to race to a 19-6 record before suffering a five-game losing streak. Closing with six wins in their final 10 games, the Asians finished at 25-15, three games in front of the Otters and Whatevers, who tied for second place at 22-18.

The pre-season favorite Otters got off to a 4-1 start, including three wins over the Beefers, but then lost eight of their next eight games to fall below .500 at 6-7. After taking five of their next six from the Devils and Beefers, the Otters improved to 11-8, but they once again regressed, losing six in a row, including both ends of their home-and-away series against the Tsunamis and the first three games of their four-game

series at home against the Whatevers, falling to 11-14, which put them well behind the Tsunamis.

As the first half wound to a close, the Otters finally got on track, winning six of seven to once again climb over .500 at 17-15 and closing the half out with five wins in their final seven games to finish 22-18.

The defending champion Whatevers got off to a disappointing 4-10 start, but rebounded to win 11 of their next 13 games to climb to 13-12. After losing six of their next seven to once again fall below .500, the Whats put on a stirring 17-4 run to get back in the race, but fell back after losing three of four at home against the Tsunamis and split their home-and-away series with the Tsunamis to knock them out of contention.

Frank Fumai's Taz Devils started out 13-9 in the first half, including a five-game win streak, but only won five of their final 16 games to finish fourth in the first half standings at 19-21.

Rod Caborn's Beefers did not show any improvement from their 2023 last place finish. After an encouraging 7-7 start, the Beefs only won five of their final 21 starts to finish in the cellar at 12-28, thirteen games out of first place. Included in the meltdown were losing streaks of four, five, and six games.

2024 Second Half: All Otters, all the way



The Otters stumbled out of the gate to start the second half, losing to the Beefers 5-2 and 16-4, but then they took off....and never looked back.

After their inauspicious start against the Beefers, the Otters went 32-6 for the rest of the second to win by 12 games over the first half winner Tsunamis. After winning 11 their next 14 games, the Otters were well out in front and then they managed to play even better, winning their next 17 in a row, the longest winning streak in the league since the Highlanders won 21 straight over the 1998-1999 seasons. The only minor blot on the Otters remarkable second half run was a homeand-away series loss to the Whatevers to end the second half.

The Tsunamis, with high hopes they could duplicate their first half title and avoid a World Series, lost three of four to the Otters to start the second half, but rebounded to win seven of their next nine games to improve to 11-5. From that point forward, however, it was all downhill. The Asians lost six of 10 against the Taz Devils and ran into the Otters buzzsaw, losing four in a row at Oshkosh Field and then dropping both ends of their home-and-away aeries against the Otters to finish the second half at 20-20.

The Taz Devils shuffled through an 18-22 second half, losing eight of their first 12 games then reversing course and winning nine of 12 to climb to 17-15. After that, the Devils fell off the cliff, losing seven of eight, including a sweep at the hands of the Otters. After knocking off the Whats 8-3 and 8-5, the Devils lost their four final contests in the second half to the Whats, finishing 18-22.

The Whatevers won four of five to get underway in the second half but from that point on, it was all downhill. After losing fourteen of their next 17 games, capped by a seven-game losing streak, the Whats dropped to 7-15. A 4-3 win over the Devils temporary stopped the bleeding, but the Whats lost the next five in a row, won a 6-5

decision against the Tsunamis and then lost five more in a row to make their record 9-25, dropping them into last place. The Whatevers second half ended on a positive note, however, with four wins against the Devils at home and a 5-4 road win against the Devils to give the Whats a six-game win streak to end the half and tie the Beefs for fourth place.

The Beefers split their first series in the second half with the Otters, but immediately saw their fortunes slide, losing eight of their next nine to fall to 3-8. After a 4-0 win against the Tsunamis, the Beefs lost six of their next seven games, scoring only 11 runs in a five-game losing streak, dropping their record to 5-13. Facing another last place finish, the Beefs somehow gathered themselves and pulled off a six-game win streak, raising faint hopes of a .500 finish in the second half. Alas, it was not to be, as the Beefs dropped 11 of their final 14 to finish in a tie for the cellar position with the Whatevers at 15-25.




Beefer RF **Mookie Betts tied** the year-old record of Devils 3b Rafael Devers by **homering in six consecutive games over** a six-game stretch of games vs. the Whatevevers in the second half.

Betts streak began in Game 59, a 7-6 loss to the Whats and continued through Game 64, a 4-0 win over the Whatevers. During his streak, the Beefs went 5-1, their best stretch of play over the past two seasons.

During his streak, Betts hit.500 (12-24) with an OBP of .586. He totaled seven HRs and 15 RBIs over the six games.

2024 World Series

Tsunamis come within one out of winning their first title, but Otters dramatic ninth inning rally in Game Seven lifts them to their fifth championship



fifth OAPBA championship with his team's win in the '24 World Series vs the Tsunamis.

For the second time in five seasons, the Otters and Tsunamis faced off in a Game Seven and, like 2020, when a Byron Buxton error handed the championship to the Otters, the Otters once again prevailed, winning the finale in dramatic fashion in the this time via a game-tying home run by Corbin Carroll and RBI single by **Freddie Freeman** in the bottom of the ninth.

The Asians led in six of the seven games. Only one game was decided by more than two runs. A pattern that repeated itself was the Tsunamis grabbing an early lead and the Otters having to make up ground and come from behind against what turned out to be a beleaguered Tsunami bullpen.

The Otters outhit the Tsunamis .256 to .206 and outhomered the Asians 11-8. The Otters pitching also stood out in contrast to the Tsunamis. The Otters bullpen ERA of 1.38 for 13 innings was a marked contrast to the Tsunamis bullpen ERA of 5.04 for 25 innings.

The Series MVP was Otters SS **Corey Seager**, who pounded out eight ad eight RBIs. Other Otters standouts included **Corbin Carroll** whose ninth inning beroics.

doubles, a home run and eight RBIs. Other Otters standouts included **Corbin Carroll**, whose ninth inning heroics were critical to two of the Otters wins, and reliever **Bryan Abreu**, who won two games and allowed no runs.

Game 1 Otters 5, Tsunamis 4; Otters come from behind to take opener

The visiting Tsunamis scored two runs in the first two innings off Otters starter Brandon Webb, including an RBI double by Josh Naylor and a solo HR by RF Adolis Garcia. Webb settled down after the shaky start and matched zeroes with Tsunamis starter Chris Bassitt through the sixth inning.

With the Tsunamis leading 2-0 in the seventh, Otters 1b Freddie Freeman cut the lead in half with a home run, sending Bassitt to the showers. The Tsunamis rebounded in the eighth with a homer by C Yainer Diaz and and RBI double by Michael Harris to go in front 4-1.

In the bottom of the eighth, a walk and a HBP set up a clutch three-run home run by Otters SS Corey Seager to tie the game. Otters ace reliever Bryan Abreu came on to pitch a scoreless ninth to keep the score deadlocked at 4-4.

In the bottom of the ninth, Otters C Cal Raleigh, who had entered the game to slow down the Tsunami running attack, opened the bottom of the ninth with a back-side "1," but it was knocked down to a double. The next batter, **Corbin Carroll, who had yet to reach base, doubled Raleigh home to give the Otters a come-from-behind opening game win.**



Corbin Carroll's ninth inning RBI double was the game winner for the Otters in Game One.

Tsu 4-6-1 L- Jason Foley 0-1. HR Adolis Garcia 1.
Otters 5-8-1 W- Bryan Abreu 1-0. HR Freddie Freeman #1, Corey Seager #1.



Zach Eflin combined with Adam Ottavino and Jordan Romano to blank the Tsunamis 7-0 in Game Two.

Game 2 Otters 7, Tsunamis 0; Otters' Zach Eflin clamps down on Tsunami offense

After two quiet innings to begin Game Two, the Otters offense lit up Tsunami starter George Kirby in the third with Manny Machado and Christian Yelich both hitting homers to make it 3-0. In the fourth, the Otters added two more runs on four singles, including RBIs from Manny Machado and Sean Murphy. The Otters increased the lead to 7-0 in the fifth on a two-run homer from DH Ronald Acuña.

Otters starter Zach Eflin was outstanding, going seven shutout innings, giving up only two hits and fanning 10 batters as the Otters took a 2-0 lead in the '24 World Series.

OAPBA 2024 - 8 Tsu 0-3-1 L- George Kirby 0-1. **Otters 7-12-0** W- Zach Eflin 1-0. HR Chr. Yelich #1, Manny Machado #1, Ronald Acuña #1.

Game 3 Tsunamis 4, Otters 2; Asians bullpen shuts down Otters after Tsunamis take early lead

Moving to the Tsunamis home grounds, the Otters scored a run in the top of the first and looked like they could jump on Asians starer Luis Castillo for more, but a brewing rally abruptly was cut short when Ronald Acuña was forced out at third base to end the inning.

The Asians offense then came to life against Otters starter Justin Steele, with the Diaz boys, Yainer and Yandy, both homering, followed by a two-run homer by SS JP Crawford to put the Tsunamis ahead 4-1.

Tsunamis starter Luis Castillo kept the Otters off balance into the sixth, when Corey Seager and Kyle Tucker hit back-to-back doubles to cut the Asians lead to 4-2. Brusdar Graterol, Jason Foley and Camilo Doval, however, came out of the Asian's bullpen to keep the Otters scoreless over the final three innings.

The Tsunami win cut the Otters series lead to 2-1.

Otters 2-8-1 L- Zac Gallen 0-1. **Tsu 4-9-0** W- Luis Castillo 1-0. HR Yanier Diaz #1, Yandy Diaz #1, JP Crawford #1.

Game 4 Tsunamis 4, Otters 2; Max Fried shuts down Otters, Asians even series at 2-2



Tsunami lefty **Max Fried** won Game Three throwing five shutout innings as the Asians won 4-2.

The Tsunamis evened the '24 World Series at two games apiece, taking a 3-0 lead in the second and cruising to a second straight 4-2 win behind lefty Max Fried.

The Otters tried to use their speed to get back into the game, but were thwarted in the second and third innings when Luis Robert and Corbin Carroll were thrown out trying to steal by Tsu C William Contreras

Josh Naylor opened the scoring for the Asians in the second with a solo homer off the league's winningest pitcher, Otters lefty Justin Steele. Back-to-back doubles from Michael Harris and Luis Arraez, followed by an RBI hit from Yandy Diaz added two more runs to put the Tsunamis ahead 3-0.

The Otters finally got to Fried in the sixth when Corey Seager doubled home Sean Murphy, but the Asians countered with in the home seventh on a Juan Soto RBI to make it 4-1 in favor of the Tsunamis.

Otter C Sean Murphy homered late to add some drama to the game, but a subsequent Otter rally fell short and the Asians held on to win 4-2, tying the series at two games apiece.

Otters2-7-0L- Justin Steele 0-1. HR Sean Murphy #1.Tsu4-8-1W- Max Fried 1-0. Sv Austin Pruitt 1. HR Josh Naylor #1.

Game 5 Otters 4, Tsunamis 3; Otters rally late to edge Tsunamis, re-take Series lead

With the Tsunamis in their final home game in the Series, Game 5 was a repeat matchup from the opener with Brandon Webb on the mound for the Otters and Chris Bassitt starting for the Asians.

Otters CF Corbin Carroll led off the game with a single, but was once again thrown out attempting to steal second as the Otters again tried to take a lead using their speed.

The Tsunamis were quick out of the gates in the home first when Royce Lewis, Naylor, and Luis Arraez all singled, producing two runs. Webb and Bassitt then settled in and neither team threatened through the fifth with the Tsunamis continuing to hold a 2-0 lead.



Otters SS **Corey Seager** hit two doubles in the Otters 4-3 win in Game Five, giving the Otters a 3-2 edge in the Series.



Tsunami SS **JP Crawford's** two-run homer off Zac Gallen in the fourth proved the difference in the game as the Asians won their first game in the '25 World Series.

Carroll then bypassed the need to steal by launching a solo homer to cut the lead to 2-1. Corey Seager (*who had four "1"s knocked down to doubles in the series*), followed with a double, but was stranded at second as the Tsunamis maintained their slim lead.

In the top of the eighth, the Otters rattled off three singles, followed by a Seager double to bring in three runs, and put the Furry Boys in front by a 4-2 score.

The Tsunamis fought back against Otters closer Felix Bautista in the bottom of the ninth. Pinch-hitters Jarren Duran and Austin Riley both doubled to cut the lead to 4-3 before a grounder to short ended the game and give the Otters a 3-2 lead in the Series.

Otters 4-9-1 W- Bryan Abreu 2-0. Sv Felix Bautista 1. HR Corbin Carroll #1. Tsu 3-8-1 L- Danny Coulombe 0-1.

Game 6 Tsunamis 7, Otters 4; Tsunamis rough up Zac Eflin enroute to Series-tying victory



Reliever **Austin Pruitt** picked up the win for the Tsunamis in Game Six, a 7-4 triumph for the Asians tying the Series 3-3.

With their backs to the wall, down three games to two, the Tsunamis broke Game Six open with three runs in the eighth to win 7-4 and even the Series at three games apiece.

Returning to Oshkosh Field, home of the Otters, both teams scored in the second and third innings as the score evened at 3-3. The Asians touched Otters starter Zac Eflin for RBI hits from JP Crawford and Luis Arraez while the Otters jumped on Tsunami starter George Kirby with homers by Freddie Freeman and Sean Murphy, who each hit their second home run in the Series.

After a sac fly by Josh Naylor put the Tsunamis ahead 4-3 in the fifth, the Asians opened the floodgates in the eighth, sending nine batters to the plate, adding three more runs to increase their lead to 7-3. The Otters scored a run in the bottom of the inning, but it was too little, too late as the Tsunamis sent the 2024 Series to a championship-deciding seventh game.

Tsu7-9-1W- Austin Pruitt 1-0. Sv Camilo Doval.Otters4-10-1L- Zack Eflin 1-1. HR Freddie Freeman #2, Sean Murphy #2

Game 7 Otters 6, Tsunamis 5; Otters ninth inning rally lifts them to championship

Game Seven started out looking like this would, indeed, be the Tsunamis year to capture their first championship, but like five years ago, the Otters came back in dramatic fashion to capture their fifth championship under manager Jonathan Stilwell.

The Tsunamis started out like a house afire, jumping on Otters ace Zac Gallen in the first for three runs behind a Juan Soto RBI double and a two-run homer by powerhitting Royce Lewis.

In the third, the Tsunamis made it 5-0 when Soto doubled and Royce Lewis followed with his second home run of the game. The Otters, meanwhile, kept hanging around, with a solo HR by Ronald Acuna in the second and another run in the fourth when Corey Seager doubled home Christian Yelich, to cut the Tsunami lead to 5-2.



Longtime Otter great **Freddie Freeman** drove in the winning run in the bottom of the ninth to climax a come-from-behind rally and win the championship for the Otters.

As the Asians' bats quieted down, the Otters put runners in scoring position in the fifth and sixth innings, but were unable to push a run across.

With the Otters chances beginning to look dim in the bottom of the eighth, Otters Freddie Freeman and Corey Seager doubled to cut the lead to 5-3 and Kyle Tucker brought across another run with a sac fly to cut the Asians lead to 5-4 with one inning.

The Tsunamis retired the first two batters in the bottom of the ninth, but down to their last batter, Otters CF Corbin Carroll jumped on a Kevin Kelly pitch and homered to tie the game at 5-5.

ChristianYelich then drew a walk and stole second base. With the runner going on the pitch, longtime Otter great **Freddie Freeman added to his already revered splace in Otter history with a clutch single through the infield scoring Yelich and giving the Otters their fifth championship.**

World Series notes

• The Tsunami outfield trio of **Juan Soto**, **Michael Harris**, and **Adolis Garcia** hit only a combined .133 (8-60) in the Series, hampering the Asians offense.

• A **superb performance by the Otters bullpen** made a significant difference in the Series outcome. The Otters bullpen gave up only two runs in 13 innings for a 1.38 ERA while the Tsunamis bullpen yielded 14 runs in 25 innings for a 5.04 ERA.

• The Otters speed, one of their most outstanding offensive characteristics in the 2024 regular season, did not manifest itself on the bases as expected. OF Corbin Carroll was thrown out twice by Tsunami C **William Contreras** and speedster **Luis Robert** was also thrown out by Diaz.

• **Corbin Carroll** may have been slowed down on the bases, but he was at his best when the chips were down in the Series. Carroll drove in the winning run in the ninth in Game One and, with the Otters down by one run with two out in the ninth, homered to tie Game Seven, which the Otters won 6-5.

• Series MVP was Otters SS **Corey Seager**, who was unstoppable, hitting .480 in the Series, including nine extra base hits. Seager's slugging total for the Series was .980



Tsunami IF **Royce Lewis** was limited to only three appearancesin the Series, but he made his presence felt when he was on the field, hitting .417. Lewis's two home and five RBIs accounted



Unheralded Otters relievers **Justin Topa** (left) and **Bryan Abreu** (right) both threw four scoreless innings, allowing only a combined three hits, keeping the Tsunamis off the scoreboard late in games in the Series.



Otters C **Sean Murphy** slammed two home runs in the 2024 World Series, but both round-trippers occurred in two of the Otters three losses.

										an Sti amis	lwell								
Player	Avg	g OBP	G		AB	R	Н	2B	3B	HR	RBI	BB	К	SB-CS	Sac	SF	HBP	DP	Е
Sean Murphy c	.167	.200	7		24	3	4	0	0	2	4	1	3	0-0	0	0	0	1	0
Freddie Freeman 1	b .296	.345	7		27	5	8	1	0	2	3	0	4	0-0	0	0	2	0	0
Ketel Marte 2b	.083	.154	7		24	2	2	1	0	0	0	2	3	0-0	0	0	0	0	3
Corey Seager ss	.480	.500	7		25	4	12	8	0	1	8	1	7	0-0	0	0	0	0	1
Manny Machado 3b	.333	.333	7		24	2	8	1	0	1	3	0	0	0-0	0	0	0	0	2
Christian Yelich lf	.222	.300	7		27	6	6	1	0	1	1	3	4	2-0	0	0	0	0	0
Corbin Carroll cf	.219	.219	7		32	3	7	2	0	2	3	0	7	0-2	0	0	0	0	1
Kyle Tucker rf	.231	.214	7		26	0	6	2	0	0	3	0	4	0-0	0	2	0	0	1
Ronald Acuña dh	.259	.286	7		27	3	7	1	0	2	5	0	3	0-0	0	0	1	1	0
Luis Robert cf	.500	.500	2		4	0	2	0	0	0	0	0	0	0-1	0	0	0	0	0
Cal Raleigh c-dh	.400	.400	3		5	2	2	0	0	0	0	0	1	0-0	0	0	0	0	0
Gunnar Henderson	3b.000	.000	1		1	0	0	0	0	0	0	0	0	0-0	0	0	0	0	0
Nicco Hoerner ss	.000		1		1	0	0	0	0	0	0	0	0	0-0	0	0	0	0	0
Team	.256	5 .282	7	2	50	30	64	17	0	11	30	7	38	2-3	0	2	3	2	6
PItching	<u>W-L</u>	<u>ERA</u>	<u>G</u>	<u>GS</u>	<u>CG</u>	<u>Sh</u>	Sv		<u>IP</u>	<u>H</u>]	<u>R-ER</u>	HR	BB	<u>so</u>	H	<u>B</u> <u>V</u>	NP	
Zack Eflin	1-1	3.00	2	2	0	0	0		12.0	9		4-4	0	3	14		0	0	
Brandon Webb	0-0	3.38	2	2	0	0	0	-	13.3	10		5-5	2	0	8		0	0	
Justin Steele	0-1	8.11	1	1	0	0	0		3.3	6		3-3	1	0	3		0	0	
Zac Gallen	0-1	8.38	2	2	0	0	0		9.7	6	1	2-9	5	3	10		0	0	
Starters	1-3	4.93	7	7	0	0	0	3	88.3	33	2	1-24	8	6	35		0	0	
Bryan Abreu	2-0	0.00	4	0	0	0	0		4.0	2		0-0	0	1	5		1	0	
Felix Bautista	1-0	6.74	3	0	0	0	1		2.7	2		2-2	0		6		0	0	
Adam Ottavino	0-0	0.00	3	0	0	0	0		4.0	0		0-0	0	_	5		0	0	
Jordan Romano	0-0	0.00	3	0	0	0	0		2.0	0		0-0	0		2		0	0	
Andres Muñoz	0-0	0.00	1	0	0	0	0		0.3	2		2-0	0		1		0	0	
Justin Topa	0-0	2.25	4	0	0	0	0		4.0	- 1		1-1	0	-	1		0	0	
Colin Poche	0-0	5.39	2	0	0	0	0		1.7	2		1-1	0		1		0	0	
Relievers	1-0	1.38	- 14	0	0	0	1		13.0	6		4-2	0		18		1	0	
Team	4-3	4.03	21	7	0	0	1	5	51.3	37	2	8-23	8	13	53		1	0	

Otters 2024 World Series

Asian Tsunamis 2024 World Series Manager: Craig Dolan Tsunamis 3, Whatevers 4

Player	Avg	g OBP	G	AB	R	Н	2B	3B	HR	RBI	BB	К	SB-CS	Sac	SF	HBP	DP	E
Yanier Diaz c	.160	.160	7	25	2	4	0	0	2	4	0	6	0-0	0	0	0	1	1
Josh Naylor 1b	.150	.250	7	20	1	3	1	0	0	2	3	4	0-0	1	0	0	0	0
Luis Arraez 2b	.222	.276	7	27	4	6	2	0	0	4	1	5	0-0	0	0	1	0	0
JP Crawford ss	.250	.250	6	12	1	3	1	0	1	3	0	2	0-0	0	0	0	0	3
Austin Riley 3b	.192	.192	7	26	2	5	1	0	0	1	0	10	0-0	0	0	0	0	0
Juan Soto lf	.167	.286	7	24	3	4	3	0	0	1	4	4	0-0	0	0	0	1	0
Michael Harris II cf	.100	.182	7	20	1	2	2	0	0	0	1	6	0-0	0	0	1	0	0
Adolis Garcia rf	.125	.222	6	16	3	2	1	0	1	1	2	8	0-0	0	0	0	0	0
Yandy Diaz dh-1b	.158	.238	5	19	1	3	0	0	1	2	2	4	0-0	0	0	0	0	0
Jarrod Duran dh	1.00	0 1.000	2	1	0	1	1	0	0	0	1	0	0-0	0	0	0	0	0
Royce Lewis ss	.417		3	12	4	5	0	0	2	5	0	4	0-0	0	0	0	1	1
Ryan Mountcastle 1			4	5	1	2	0	0	1	1	1	1	0-0	0	0	0	0	0
Jose Cabellero ss	.333		3	3	0	1	0	0	0	0	1	1	3-0	0	0	0	0	0
William Contreras c			2	4	0	1	1	0	0	2	1	1	0-0	0	0	0	1	0
Bryson Stott pr-if	.000		3	0	0	0	0	0	0	0	0	0	1-0	0	0	0	0	0
Byron Buxton cf	.167	.286	4	6	2	1	0	0	1	2	1	1	0-0	0	0	0	0	0
Nelson Velasquez cf	.222	.222	2	9	1	2	1	0	0	1	0	4	0-0	0	0	0	0	0
Team	.206	.266	7	228	27	47	17	0	8	27	17	59	4-0	0	1	2	3	5
Pitching	<u> </u>	<u>ERA</u>	<u>G</u>	<u>GS CG</u>	<u>Sh</u>	Sv		<u>IP</u>	<u>H</u>	<u> </u>	R-ER	<u>HR</u>	<u>BB</u>	<u>so</u>	H	<u>B</u>	WP	
Max Fried	1-0	1.69	1	1 0	0	0		5.3	5		1-1	0	1	4		0	0	
Chris Bassitt	0-0	1.64	2	2 0	0	0		11.0	9		2-2	2	2	11		2	0	
Luis Castillo	0-0	3.00	2	2 0	0	0		9.0	10		3-3	1	2	9		0	0	
George Kirby	0-1	8.71	2	2 0	0	0		10.3	15	1	0-10	5	0	9		0	0	
Starters	1-1	4.04	7	70	0	0	3	85.7	39	1	6-16	8	5	33		2	0	
Austin Pruitt	1-0	3.00	3	0 0	0	1		3.0	1		1-1	0	0	0		0	0	
Danny Coloumbe	1-1	15.45	4	0 0		0		2.3	6		4-4	1	0	0		0	0	
•	0-1	1.59	5	0 0	0	0		5.7	5		1-1	0	2	3		0	0	
	0-0	2.84	5	0 0	0	0		6.3	3		2-2	0	1	3		1	1	
Camilo Doval	0-0	10.84	5	0 0	0	1		3.3	8		4-4	1	1	3		1	0	
Kevin Kelly	0-1	4.16	4	0 0	0	1		4.3	3		2-2	1	1	1		0	0	
-	1-1	5.04	26	0 0	0	1	2	25.0	27	1	4-14	3	5	10		0	0	
Team	3-4	4.45	33	70	0	3	e	50.7	65	3	0-30	11	10	43		4	1	

OAPBA 2024 - 13



2024 OAPBA ALL STAR TEAM

The 2024 OAPBA All Star team featured league Tsunamis LF Juan Soto, who earned MVP honors for the second time in three years. Soto was also the league's MVP in 2022.

Soto was the heart of the Tsunami offense and piled up impressive numbers for 2025: runner up for the batting title (.309), led the league in OB (.416) and base hits (93), and bases on balls (57), total bases (187), ranked third in home runs (23) and slugging (.621) and was fifth in RBIs with 54.

Otters 1b **Freddie Freeman** and C **Sean Murphy** were voted All-Stars for the second straight season, with Freeman making the All-Star team for the third time in his storied career with the Otters. Whatever hitting stalwart **Shohei Ohtani** also earned All-Stars for the second consecutive season.

Beefers RF **Mookie Betts**, who finished third in the MVP voting, earned All-Star honors for the third time, having been on the All-Star team in 2017 and 2019.

First-timers on the All-Star team were batting champ **Shohei Ohtani** of the Whatevers, Devils 2b **Ozzie Albies**, Otters SS and World Series MVP **Corey Seager**, Tsunami 3b **Austin Riley**, Otters CF **Corbin Carroll**, Cy Young winner **Zac Gallen** of the Otters and Felix Bautista of the Otters. Seager joined brother **Kyle Seager**, who made the All-Star team in 2015 and tied for MVP honors with **Mike Trout**, who was with the Otters in 2016.

Soto, Freeman and Ohtani were unanimous selections for the '25 All-Star team. Gallen, the '24 Cy Young winner, was runner up for the Cy Young award in 2023.

Unanimous selections in the 2023 voting were **Freddie Freeman** and **Yordan Alvarez**. Whatever **Shohei Ohtani** finished second in the voting for the Most Valuable Player and Otters 10-game winner **Zac Gallen** was runner up for the Cy Young award.

2024 OAPBA ALL-STAR TEAM

Player	Avg	OBP	G	AB	R	Н	2B	3B	HR	RBI	BB	К	SB-CS	Sac	SF	HBP	DP	Е
C Sean Murphy, Otters	.238	.354	53	160	28	38	8	0	10	20	22	38	0-0	0	0	7	7	3
1b Freddie Freeman, Ot	t .289	.358	80	311	50	90	28	1	10	37	28	73	16-2	0	1	6	6	2
2B Ozzie Albies, Devils	.232	.285	69	384	40	66	19	3	16	45	21	62	1-1	0	0	0	0	0
SS Corey Seager, Otters	.252	.320	59	222	49	56	16	1	18	48	21	48	0-0	0	2	2	10	5
3b Austin Riley 3b	.246	.320	79	285	40	70	19	2	21	58	33	75	0-0	0	4	0	6	10
LF Juan Soto, Tsu	.309	.416	79	301	63	93	25	0	23	54	57	50	1-0	0	3	0	7	6
CF Corbin Carroll, Ott	.257	.338	76	272	57	70	7	7	16	34	30	64	52-4	0	2	4	3	0
RF Mookie Betts, Beef	.284	.357	73	292	53	83	16	0	27	63	31	54	3-3	0	0	2	8	0
DH Shohei Ohtani, What	.327	.409	67	251	44	82	17	3	23	56	34	71	6-1	0	0	1	3	0
Pitchers		W	V-L	ERA	G	GS	CG	Sh	Sv	IP	Н	R-I	ER H	R	BB	SO	HB	WP
SP Zac Gallen, Otters		2	7-6	3.08	17	17	1	0	0	117.0	73	44-	-40 2	0	32	126	3	2
RP Felix Bautista, Otters	:	Ę	5-1	0.70	57	0	0	0	19	25.7	7	3-	-2	1	10	36	1	0

OAPBA 2024 INDIVIDUAL TEAM REPORTS

Otters 54-26, .675, +9 games. First half 22-18, .550, -3 games. Second half 32-8 .800, +9 games.

The Otters entered the '24 campaign as the odds-on favorites to win the league title, with no apparent weaknesses in their lineup, built with a veteran lineup and solid pitching.

The rosy forecast, however, took an ominous turn in the first half. After winning four of their five games, the furry Otters lost six of their next eight contests, falling to 6-7, enabling the Tsunamis to slip past them into the lead.

The Otters made up some of the ground with five wins in their next six games to improve to 12-8 but still remained three-and-a half games behind the Asians. Then disaster struck, as the Otters suffered a six-game losing, starting with a 4-3 loss to the Beefers and ending by losing three of four to the Whatevers, including a 14-5 drubbing in the final game of the streak. The slump dropped them to 12-14 and appeared to knock them out of the first half race.

The Otters were not done, however, and went on an 11-4 tear to finish the first half, including three wins over the Tsunamis and four wins over the Taz Devils. Their

record was 22-18 for the first half, tied with the Whatevers for second place, three games behind the Tsunamis.

In the second half, the Otters stumbled out of the gate, adropping a pair to the lowly Beefers 5-2 and 16-4, but from that point forward it was all Otters, as **they went 32-6 the rest of the way to post a 32-8 record in one of the best halves in OAPBA history.**

Included in the Otters historic run to the second half title was a **17-game win streak, the second longest win streak in OAPBA history**, along with a six-game win streak. Including their 11-4 finish to the first half and their 32-8 second half record, the **Otters went 43-13**, **.768 over their final 56 games, one of the most outstanding runs in OAPBA's 37 seasons.**

The Otters ranked second in team batting (.246) and tied for first, with the Tsunamis, in OBP at .319. They led the league in scoring (414 runs), triples (20), home runs (135) and exhibited amazing team speed, stealing 142 bases, far above anyone else in the league and only seven short of the league record of 149, set by the Platoon in 1991.

There were no weaknesses in the Otters offense lineup. The primary driving force was DH **Ronald Acuna**, who led the league in RBIs (65) while hitting .269 with 18 home runs. All-time Otter great **Freddie Freeman** led OAPBA with 28 doubles, hit 10 HR and 37 RBIs and even got into the stolen base routine with 16 steals. RF **Kyle Tucker** (.273, 14 HR, 47 RBIs), SS **Corey Seager** (.252, 18 HR, 48 RBIs), LF Christian Yelich (.278, 10 HR) CF **Corbin Carroll** (.257, league-best 52 SB) and 3b **Manny Machado** (.252, 13 HR, 38 RBIs) kept enormous pressure on opposing pitchers all season long. Even C **Sean Murphy** got into the act, hitting .238 with 10 HR. The only Otter regular who had an off year was **Ketel Marte**, who hit only .183, but still delivered 11 HRs and 32 RBIs.

The Otters starting pitching staff went 38-19, 3.78, easily the best in the league and more than a half-run per game better than the second place Taz Devils starting pitcher rotation of 4.35. **Justin Steele** (10-3, 4.21) was the league's winningest pitcher while **Merrill Kelly** was undefeated at 7-0, .416. **Logan Webb** (7-4, 3.15) was outstanding, as were **Zac Gallen** (7-6, 3.08) and **Zach Eflin** (6-5, 4.18).

The relief corps was led by closer **Felix Bautista**, who was almost unhittable with a 0.70 ERA and 19 saves, giving only seven hits in 28 innings and was 5-1. **Andres Munoz** (5-0, 3.81), **Bryan Abreu** (4-3, 31.6), **Colin Poche** (2.25) and **Matt Brash** (3.00) rounded out an extraordinarily tough bullpen that consistently put the brakes on opposing offenses and kept the Otters in the lead.

Asian Tsunamis 45-35, .563, - 4 games. First half 25-15, .625, +5 games. Second half 20-20, .500, -4 games.

In a scene that has played itself out repeatedly over the past few seasons, the Tsunamis once again found themselves on the brink of their first championship, only to fall short, coming to within one inning of winning the '24 World Series, losing in the bottom of the ninth as the Otters came from behind for a clinching Game Seven victory.

The Tsunamis punched their ticket for their fourth World Series appearance in five seasons with a 25-15 record in the first half. The Asians served notice early that they would be tough, winning eight of their first 10 games before back to-back losses to the Whatevers. They rebounded from the pair of setbacks with a four-game sweep over the Beefers, a split with the Taz Devils and wins in both ends of their home-and away series with the Otters to improve to an impressive record.



Otters mgr Jonathan Stilwell



Things cooled off after the Asians fast start as the Tsunamis lost five in a row, including the last three games of their home series with the Otters and ends of their home-and-away to the Devils, including a 4-0 combined shutout loss to the Devils With their big lead still intact, the Asians regained their footing, taking four of six from the Whats, the only real competition in the first half, and splitting with the Devils to finish their conquest of the first half at 45-35, three games in front of the Whats and Otters, both tied for second at 22-18.

The second half started much like the first half, with the Asians once again starting fast and notching a 13-5 record before an 8-0 shutout loss to the Whats. They reeled off five more wins in their next seven games to improve to 16-8.

Despite the Otters fast start in the second half, the Tsunamis still had a chance to win the second half and the league title. However, the bottom dropped out for the Asians, in one of the epic collapses in OAPBA history, losing 11 of their final fourteen games.

Playing ten consecutive games against the Devils, the Asians dropped four of six to fall to 20-14. Still in the race with an outside chance to put away the second half title, the Tsunamis faced off with the red-hot Otters for their final six games of the season...and lost all six games, four of them by one run. The Asians wound up with a disappointing 20-20 record, 12 games behind the Otters.

The Asians led the league in hitting (.257) and relied on a power-packed lineup that was led by **Juan Soto** (.309, leagueleading 93 hits, .416 OBP, and 57 BB, along with 23 home runs and 54 RBIs), 3b **Austin Riley** (21 HR, 58 RBIs) and RF **Adolis Garcia** (16 HR, 39 RBIs). Reliable 1b **Luis Arraez** (.293, 36 RBIs) enjoyed another outstanding campaign. The catching duo of **William Contreras** (.305) and **Yannier Diaz** were outstanding on defense and OF **Nelson Velasquez** hit .268 with 21 RBIs in a part-time role. Hard-hitting **Royce Lewis** only played in 29 games, but when he played, he stood out, hitting 10 homers and driving in 22 runs. Pinch-running specialist **Bryson Stott** was 25-3 on the basepaths and proved particularly useful at the end of close games when one run was need to tie or win a game.

Chris Bassitt (9-5, 3.58) picked up in an off-season trade with the Beefers, was the Tsunamis pitching ace with the second highest win total in the league. Number two starter **George Kirby** (7-3, .401) exhibited exceptional control, walking only 13 batters in 87 innings. **Corbin Burnes** (5-4), **Bailey Ober** (4-2), and **Luis Castillo** (4-5) all performed well.

Dolan called on his bullpen for 216 appearances, the most in the league, with **Brusdar Graderol** (1.81, team high 8 saves), **Kevin Kelly** (2.27) and **Jason Foley** (2.42) all performing well. **Camilo Doval** (3.78, 7 saves) was not particularly effective and ceded his closer role to Graderol.

The Tsunami defense was the one weak point in the team's makeup. The Asians committed 71 error, nineteen more than the Beefers, who had the second-highest error total in the league with 52 miscues.

Whatevers 37-43, .463, - 17 games. First half 22-18, .550, -3 games. Second half 15-25, -17 games.

The defending champion Whatevers had a winning first half, finishing three games behind the Tsunamis, but their fortunes headed south in the second stanza, falling to 15-25, tying the Whats with the lowly Beefers for last place in the second half. Overall, the Whats finished at 37-43, tied with the Taz Devils for third place in the cumulative standings.

For the second straight season, the remarkable Shohei Ohtani was the driving force behind the Whatevers offense. Ohtani slugged 23 homers and drove in 56 runs while finishing runner-up in the batting race with a sparkling .327 average.

Longtime What standouts SS **Francisco Lindor** (.262, 13 HR, 32 RBIs), 3b **Alex Bregman** (10 HR, 37 RBIs) and **Yordan Alvarez** (16 HR, 37 RBIs) all had solid seasons. **Mike Trout**, obtained from the Otters in a 2023 deal, played only in the first half, but he made his presence felt hitting .256 with 12 HRs and 29 RBIs.

A pleasant surprise was the performance of draft pick **Luke Raley**, who hit .276 with 10 HR and 27 RBIs, as well as leading the league in HBP with 15.



The Achilles heel for the Whats was the sub-par performance of their starting pitching. OPABA great **Justin Verlander** had a winning 7-4 record, but his ERA was 4.56. **Kyle Bradish** was 7-5, and had a high 6.41 ERA. **Kevin Gausman** had a disappointing 3-10 campaign and Ohtani was only 3-4, but had a solid 3.09 ERA. **Brandon**

Woodruff was only 1-3, 4.41 and **Shane McClanahan** was 2-6, 7.07. **Sandy Alcantra**, a great performer in 2023, was able to make only one appearance in 2024, winning his only start.

Emmanuel Clase picked up only four saves in 2024 with a 3.64 ERA. Three middle relievers stood out for the Whats: **Chris Martin**, who had a 1.58 ERA and **Jose LeClerc**, who was 1.53, both with 26 appearances were oustanding and **"Little Robert" Stephenson** had a 1.89 ERA in 28 games.

The Whats' high point of the 2024 season may have come in the 2024 draft, where they picked up budding superstar **Bobby Witt, Jr**., who will debut in the 2025 season.



Taz Devils 37-43, -17 games. First half 19-21, .475, - 3 games. Second half 18-22, .450, - 14 games

The Taz Devils had a disappointing 2024 season, falling below .500 for the second straight season.

In the first half, the Devils immediately got off to a fast start, going 7-4, but fell back to 7-7, .500, after dropping three of four to the Otters. After splitting a four-game series at the Tsunamis and losing the opener of their series at the Beefers, the Tazmen won their next three games and then capture both ends of their home-and-away series v. the Tsunamis to improve to 14-10 with sixteen games left to catch the first-half leading Tsunamis.

Instead, the wheels fell off for the Devils as they went 5-11 for the remainder of the first half to finish below .500 at 19-21, six games behind the

Tsunamis.

Things failed to turn around in the second half. Things started well enough with three wins in four games at home against the hapless Beefers, but the Devils then quickly fell out of the race, losing seven of their next eight, including their home-and-away to the last-place Beefs, to drop to 4-8. Things steadied themselves in the Devils next three series, winning nine of 12 to climb back over .500 at 13-11, but by that time, there was simply too much ground to make up as the Otters, 24-6 at the same juncture, were running away with the second half race.

With race essentially over, the Devils fell apart over the last sixteen games, going 4-12, including a four-game losing streak to end the second half at 18-22, a distant 14 games behind the champion Otters.

The Tazzies offense was once again centered around **Aaron Judge**, who hit a team high .271 and .388 OBP, hit 26 homers, second in the league behind Mookie Betts, tied for third in OAPBA with 58 RBIs and tied with Shohei Ohtani for the league lead league in slugging (.693). 2b **Ozzie Albies** was a pleasant surprise hitting .232 with 16 homers and 45 RBIs.

Beyond Judge and Albies, however, there was a huge drop off in the Devils attack. 3b **Rafael Devers** (.225, 17 HR, 36 RBIs) and DH **Pete Alonso** hit 15 HRs, but his only .189.

SS **Xander Bogaerts** hit only .132, the worst batting adveage in the league among OAPBA regulars) and committed 11 errors. 1b **Paul Goldschmidt**, a standout performer in the past, had a miserable season, hitting only .172 and leading the league in strikeouts with 92 Ks. LF **Randy Arozarena** hit only .202 with a watery .289 OBP.

The Devils pitching was sound with newcomer **Spencer Strider** 5-6, 4.03) and hard-working **Framber Valdez** (5-7, 4.50) the two leading winners for the Devils starting rotation **Gerritt Cole** (4-6, 3.48) pitched well but frequently suffered from lack of offense. OAPBA great **Clayton Kershaw** (4-3, 3.38) pitched well, but could start only limited games. **Zack Wheeler** (4-5, 4.48) was only mediocre and high-round draft pick **Tanner Bibee** (2-4, 7.99) pitching only in the second half, was a disaster.

The Devils bullpen made only 169 appearances, the fewest by far, in the league and had a combined 4.03 ERA, but gave up only 14 home runs in 176 innings. **Yennier Cano** (3-1, 2.56 in 33 appearances) and **Tim Mayza** (3-3, 3.09 in 22 appearances) were the most effective relievers for the Devils. **Devin Williams**, who was looked at for great things out of the bullpen, was frequently roughed up and wound up with a puffy 4.30 ERA.

OAPBA 2024 - 17 Beefers 27-53, .338, -27 games. First half 12-28, .300, -13 games Second half 15-25, .375, -17 games

The Beefers once again held up the rest of the league in 2024, finishing last in the first half and tied for last in the second half. The Beefs never came close to contending in either half.

The only excitement for Beefers fans was the outstanding performance of RF **Mookie Betts**, who led the league in HRs with 27 round-trippers while hitting .284 and driving in 63 runs, second in the league.

Beyond Betts, who spent most of the year in the leadoff slot to give him more opportunities, the only other Beefers to show much at the plate was 1b Matt Olson hit 20 homers, with 52 RBIs but hit only .217 and fanned 74 times and number one draft pick Julio Rodriguez showed potential with a .253, 13 HR season.

The rest of the offense was missing in action.

Three regulars hit under .200; C Willson Contreras hit only .189, longtime 2b

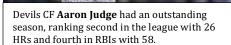
Marcus Semien only managed to hit .184, and DH Bryce Harper was a disappointment with a weak .190 season. Longtime 3b Jose Ramirez had a second straight off-year (.219, 7 HR, 24 RBIs) and never really got untracked. SS Bo Bichette, who was expected to help bolster the offense, instead led the league in errors (18) while hitting an unproductive .257 with only three HR and 15 RBIs.

On the positive side, light-hitting backup IF Mauricio Dubon hit .271 in a reserve role and OF Chas McCormick, hitting primarily against lefties, hit .286.

The Beefers pitching was dead last in the league with a team ERA of 4.83, allowing 395 runs. Righthander Sonny Gray (5-7, 3.61) was the only reliable starter on the Beefers starting corps. Lefty **Jordan Montgomery** (4-8, 5.42) was pounded with regularity and Aaron Civale (3-4, 4.18) was only able to pitch in the second half. OAPBA great Max Scherzer was a disaster (1-7, 6.96) and the trio of Shane Bieber, Eduardo Rodriguez and Pablo Lopez combined for only three wins.

The hard-working Beefer bullpen had a combined 4.18 ERA. Closer Raisel Iglesias (5-4, 3.04) had to take over the closer role from Evan Phillips (2-4, 4.23 with seven HR allowed in the second half). Erik Swanson (2.70) and A.J. Minter (3.42) were reliable in most appearances.

Beefer reliever Evan Phillips, counted on as the Beefers closer for the '24 season, was a bust and lost his closer job to Raisel Iglesias. For the season, Phillips had a 4.32 and he gave up seven home runs, all in the second half.







Beefers mgr Rod Caborn

2024 oappa notes

The **2024 season dragged on for a record 307 days,** finally wrapping up with the 2024 World Series being staged over a two-day period in the third week in January.

Otters Freddie Freeman continued to move up the ladder in several all-time OAPBA stat categories. Freeman, who has held down first base for the Furries since 2012 has been the mainstay in leading the Otters five OAPBA championships (2015, 1018, 2020, 2022, 2024). He has won two league batting titles: 2016 (.297) and 2023 (.324).

Freeman now ranks in OAPBa's Top Ten in the following categories. His lifetime stats are shown below:

- Games played 954 eighth all-time
- At bats 3308 eighth all-time
- Hits 890 sixth all-time
- Runs scored 490 eighth all-time
- Doubles 251 third all time
- Home runs 170 10th all time
- Strikeouts 756 fourth all-time

Freddie Freeman	BA	OBP	G	AB	R	Н	2b	3b	HR	RBI	BB	К	SB-CS	SH	SF	HB	Е
2012 Otters	.266	.322	71	218	24	58	16	0	4	26	16	50	0-0	1	0	2	5
2013 Otters	.233	.336	71	223	30	52	14	0	7	34	35	51	0-0	0	3	1	2
2014 Otters	.262	.350	66	202	32	53	15	0	9	27	27	58	0-0	0	3	2	0
2015 Otters	.256	.367	78	234	32	60	21	2	7	28	37	57	0-0	0	0	4	5
2016 Otters	.297	.383	57	202	32	60	21	0	8	28	28	52	0-0	0	0	0	2
2017 Otters	.274	.347	78	310	55	85	22	2	24	73	29	104	0-0	0	1	6	0
2018 Otters	.291	.379	58	220	44	64	14	1	22	52	29	52	0-0	0	1	3	6
2019 Otters	.248	.317	80	278	36	69	18	0	15	38	27	69	2-0	0	2	2	4
2020 Otters	239	.318	78	247	36	59	15	0	20	50	26	54	0-0	0	1	3	1
2021 Otters	.279	.363	80	301	48	84	26	0	18	43	35	34	0-0	0	1	5	5
2022 Otters	.234	.306	79	290	39	68	11	0	16	35	27	50	1-0	0	0	3	0
2023 Otters	.324	.389	78	272	32	88	30	2	10	37	28	52	2-1	0	0	1	1
2024 Otters	.289	.358	80	311	50	90	28	1	10	37	28	73	16-2	0	1	6	6
Total	.269	.348	954	3308	490	890	251	8	170	508	372	756	21-3	1	14	38	37



Tsunamis 1b **Luis Arraez** continues to rank among all-time hitters in OAPBA history with a .297 batting average lifetime, just behind the top three: Joe Mauer .310, Corey Dickerson .302, and Tony Gwynn .299.

Luis Arraez	BA	OBP	G	AB	R	Н	2b	3b	HR	RBI	BB	К	SB-CS	SH	SF	HB	Е
2020 Tsunamis	.326	.378	45	178	24	58	9	1	5	18	16	29	0-0	0	2	0	4
2021 Tsunamis	.239	.286	30	46	3	11	5	0	0	4	3	8	0-0	0	0	0	0
2022 Tsunamis	.321	.375	53	109	9	35	6	2	0	18	9	16	1-0	0	1	1	8
2023 Tsunamis	.281	.315	68	242	18	68	18	1	2	18	11	39	0-0	1	0	1	2
2024 Tsunamis	.293	304	73	280	31	82	17	2	1	36	3	25	1-0	0	3	3	6
Total	.297	.331	269	855	85	254	55	6	8	94	42	117	3-0	1	6	5	20



Longtime Whatever **great Justin Verlander** moved into the pitching Top Ten in 2024 and has a lifetime total of 178 starts, seventh all time in OAPBA. His lifetime total of 1233 IP ranks ninth all-time.



Tsunami OF **Juan Soto**, with a lifetime .369 OBP now ranks 11th for OAPBA hitters. The 10th position is occupied by Bob Abreu and Miguel Cabrera, with with a lifetime OBP of .376.



Injury plagued Whatevers OF Mike Trout now appears in three Top Ten categories

Trout had a solid first half with the Whats in 2024 and his 14 home runs moved him to within five home runs of 10 th place on the all-time HR list, behind Freddie Freeman, who has 170 lifetime homers.. Trout's 57 strikeouts in 2024 moved him into third place in the career batting standings. His seven HBP moved him up to sixth place all time.

Mike Trout	BA	OBP	G	AB	R	Н	2b	3b	HR	RBI	BB	К	SB-CS	SH	SF	HB	Е
2013 Otters	.221	.307	69	263	43	56	12	1	7	21	29	64	42-2	0	0	4	3
2014 Otters	.254	.363	75	272	39	69	21	3	6	32	43	68	9-1	0	1	4	2
2015 Otters	.263	.361	78	293	49	77	24	6	17	50	38	85	3-1	0	0	7	2
2016 Otters	.250	.332	79	292	42	73	17	3	22	42	33	91	0-0	0	2	4	2
2017 Otters	.259	.385	79	309	67	80	14	2	15	40	57	83	5-3	0	1	7	0
2018 Otters	.286	.429	56	192	43	55	10	1	12	27	47	42	6-1	0	4	4	0
2019 Otters	.190	.326	69	252	44	48	5	1	22	42	42	69	16-5	0	1	9	2
2020 Otters	.253	.395	65	237	49	60	17	0	12	33	47	58	4-0	0	1	9	0
2021 Otters	.196	.267	68	260	32	51	6	3	13	34	23	61	1-0	0	2	3	4
2022 Otters	.413	.478	15	63	8	26	4	1	6	14	9	14	0-0	0	1	0	0
2023 Otters-What	.249	.298	59	241	34	60	12	0	19	31	15	78	0-0	0	0	2	0
2024 Whatevers	.258	.313	39	163	26	42	11	0	14	23	11	57	0-0	0	0	7	0
Total	.246	.347	751	2837	476	697	143	21	165	389	394	770	86-13	0	15	60	13

Bruisers. The Whatevers set a new league team record for batters hit by pitches in 2024, recording 65 batters hit by pitches. The old record was 55 HBP, set by the Devils in 2000.

Leading the black and blue parade was **Luke Raley** (15 HBP, *pictured right*) along with **Francisco Lindor** and **Yordan Alvarez**, who were each plunked 11 times.





Devils CF Corbin Carroll led OAPBA with 52 stolen bases, the third highest total in league history, exceeded only by Devils Kenny Lofton's total of 67 SB in 1997 and Road Warriors Brett Gardner, who stole 54 SB in 2011.



Otters lefty **Justin Steele** was the league's winningest pitcher in 2024. Steele was 10-3 for the year, the only pitcher OAPBA to win ten games in the 2024 season.

2024 OAPBA BATTING LEADERS

Batting Avg. (208 PA)	BA	On Base Pct. (208 PA)	OBP	Home runs	HR
Shohei Ohtani, What	0.327	Juan Soto, Tsu	0.416	Mookie Betts, Beef	27
Juan Soto, Tsu	0.309	Shohei Ohtani, What	0.409	Aaron Judge, Devils	26
Luis Arraez, Tsu	0.305	Aaron Judge, Devils	0.388	Juan Soto, Tsu	23
Freddie Freeman, Otters	0.289	Luke Raley, What	0.382	Shohei Ohtani, What	23
Yandy Diaz, Tsu	0.286	Freddie Freeman, Otters	0.358	Austin Riley, Tsu	21
Mookie Betts, Beef	0.286	Mookie Betts, Beef	0.357	Matt Olson, Beef	20
Christian Yelich, Otters	0.278	Kyle Tucker, Otters	0.355	Ronald Acuna, Otters	18
Luke Raley, What	0.276	Yordan Alvarez, What	0.354	Corey Seager, Otters	18
Kyle Tucker, Otters	0.273	Francisco Lindor, What	0.348	Rafael Devers, Devils	17
Aaron Judge, Devils	0.271	Christian Yelich, Otters	0.346	Four tied with	16
Ronald Acuna, Otters	0.269	Alex Bregman, What	0.344		
Base hits	н	Doubles	2b	Triples	3b
Juan Soto, Tsu	93	Freddie Freeman, Otters	28	Corbin Carroll, Otters	7
Freddie Freeman, Otters	90	Juan Soto, Tsu	25	Alex Bregman, What	5
Mookie Betts, Beef	83	Luke Raley, What	21	Ozzie Albies, Devils	3
Shohei Ohtani, What	82	Josh Lowe, What	20	Kyle Tucker, Otters	3
Luis Arraez, Tsu	82	Josh Naylor, Tsu	20	Shohei Ohtani, What	3
Ronald Acuna, Otters	80	Austin Riley, Tsu	19	Ketel Marte, Otters	3
Kyle Tucker, Otters	78	Ozzie Albies, Devils	19	Pete Alonso, Devils	3
Julio Rodriguez, Beef	75	Corey Seager, Otters	19	Eight tied with	2
Alex Bregman, What	71	Kyle Tucker, Otters	18		
Yandy Diaz, Tsu	71	Alex Bregman, What	18		

Runs Batted In	RBI	Stolen Bases	SB	Bases on balls	BB
Ronald Acuna, Otters	65	Corbin Carroll, Otters	52	Juan Soto, Tsu	57
Mookie Betts, Beef	63	Jose Caballero, Tsu	26	Matt Olson, Beef	47
Austin Riley, Tsu	58	Bryson Stott, Tsu	25	Alex Bregman, What	45
Aaron Judge, Devils	58	Christian Yelich, Otters	21	Aaron Judge, Devils	39
Shohei Ohtani, What	56	Kyle Tucker, Otters	19	Kyle Tucker, Otters	38
Juan Soto, Tsu	54	Jose Ramirez, Beef	19	Ketel Marte, Otters	36
Matt Olson, Beef	52	Freddie Freeman, Otters	16	Shohei Ohtani, What	34
Corey Seager, Otters	48	Francisco Lindor, What	16	Gleyber Torres, What	34
Kyle Tucker, Otters	47	Ronald Acuna, Otters	15	Austin Riley, Tsu	33
Ozzie Albies, Devils	45	Julio Rodriguez, Beef	15	Ronald Acuna, Otters	32

Runs scored	R	Slugging (208 PA)	Slug	At Bats	AB
Juan Soto, Tsu	63	Aaron Judge, Devils	0.693	Xander Bogaerts, Devils	370*
Corbin Carroll, Otters	57	Shohei Ohtani	0.693	Freddie Freeman, Otters	311
Mookie Betts, Beef	53	Juan Soto, Tss	0.621	Juan Soto, Tsu	301
Kyle Tucker, Otters	51	Mookie Betts, Beef	0.619	Ronald Acuna, Otters	297
Freddie Freeman, Otters	50	Corey Seager, Otters	0.590	Julio Rodriguez, Beef	297
Corey Seager, Otters	49	Luke Raley, What	0.563	Alex Bregman, What	293
Ronald Acuna, Otters	45	Austin Riley, Tsu	0.547	Mookie Betts, Beef	292
Rafael Devers, Devils	45	Yordan Alvarez, What	0.522	Kyle Tucker, Otters	286
Shohei Ohtani, What	44	Manny Machado, Otters	0.519	Austin Riley, Tsu	285
Alex Bregman, What	43	Ronald Acuna, Otters	0.519	Ozzie Albies, Devils	284
*New league record					

Bases on balls	BB	Total bases	ТВ	Strikeouts	К
Juan Soto, Tsu	57	Juan Soto, Tsu	187	Paul Goldschmidt, Devils	92
Matt Olson, Beef	47	Mookie Betts, Beef	180	Adolis Garcia, Tsu	83
Alex Bregman, What	45	Shohei Ohtani, What	174	Aaron Judge, Devils	76
Aaron Judge, Devils	39	Austin Riley, Tsu	156	Austin Riley, Tsu	75
Kyle Tucker, Otters	38	Ronald Acuna, Otters	154	Julio Rodriguez, Beef	75
Ketel Marte, Otters	36	Freddie Freeman, Otters	150	Matt Olson, Beef	74
Shohei Ohtani, What	34	Kyle Tucker, Otters	144	Freddie Freeman, Otters	73
Gleyber Torres, What	34	Corbin Carroll, Otters	139	Ketel Marte, Otters	72
Austin Riley, Tsu	33	Ozzie Albies, Devils	139	Shohei Ohtani, What	71
J.P. Crawford, Tsu	32	Aaron Judge, Devils	138	Pete Alonso, Devils	69
Ronald Acuna, Otters	32				
Hit by pitch	НВР	Sacrifice flies	SF	Sacrifice hits	Sac
Luke Raley, What	15	Ronald Acuna, Otters	7	Michael Harris, Tsu	4
Rafael Devers, Devils	14	Mike Trout, What	5	J.P. Crawford, Tsu	3
Yordan Alvarez, What	11	Yandy Diaz, Tsu	4	Tommy Edman, What	3
Francisco Lindor, What	11	Austin Riley, Tsu	4	Bo Bichette, Beef	2
Brandon Nimmo, Devils	9	Ten with with	3	Steven Kwan, Beef	2
Randy Arozarena, Devils	8			Ryan Mountcastle, Tsu	2
Will Smith, What	8	Games appeared	G		
Isaac Parades, Beef	8	Alex Bregman, What	80	Caught Stealing	CS
Sean Murphy, Otters	7	Freddie Freeman, Otters	80	Ronald Acuna, Otters	7
Mike Trout, What	7			Four tied with	4
Ground into DP	GIDP	Fielding errors	Е	Low Bat Avg (100 PA)	BA
Manny Machado, Otters	12	Bo Bichette, Beef	18	Xander Bogaerts, Devils	.132
Alex Bregman, What	11	Ketel Marte, Otters	14	Cal Raleigh, Otters	.140
Corey Seager, Otters	10	Xander Bogaerts, Devils	11	Tommy Edman, What	.141
Kyle Tucker, Otters	8	Austin Riley, Tsu	10	Will Smith, What	.157
Mookie Betts, Beef	8	Marcus Semien, Beef	10	Jonah Heim, What	.164
Julio Rodriguez, Beef	8	Rafael Devers, Devils	9	Paul Goldschmidt, Dev	.172
Low OBP (100 PA)	ОРВ				
Tommy Edman, What	.165				
Xander Bogaerts, Devils	.180				
Jonah Heim, What	.191				
· · ·		7			

Cal Raleigh, Otters

Jarren Duran, Tsu

.204

.212

Yennier Cano, Devils

Brusdar Graterol, Tsu

2023 OAPBA PITCHING LEADERS

Earned Run Average	ERA	Wins	W-L	Innings Pitched	IP
Zac Gallen, Otters	3.08	Justin Steele, Otters	10-3	Zac Gallen, Otters	117.0
Logan Webb, Otters	3.15	Chris Bassitt, Tsu	9-5	Logan Webb, Otters	108.7
Gerritt Cole, Devils	3.48	Merrill Kelly, Otters	7-0	Gerritt Cole, Devils	103.3
Chris Bassitt, Tsu	3.58	George Kirby, Tsu	7-3	Chris Bassitt, Tsu	103.0
Sonny Gray, Beef	3.61	Logan Webb, Otters	7-4	Kevin Gausman, What	91.7
George Kirby, Tsu	4.01	Justin Verlander, What	7-4	Jordan Montgomery, Beef	91.3
Spencer Strider, Devils	4.03	Kyle Bradish, What	7-5	Luis Castillo, Tsu	90.0
Merrill Kelly, Otters	4.16	Zack Eflin, Otters	6-5	Justin Steele, Otters	89.7
Zach Eflin, Otters	4.18	Nine tied with	5	Sonny Gray, Beef	89.7
Zach Wheeler, Whats	4.21			Zack Eflin, Otters	88.3
Strikeouts	К	Saves	Sv	Reliever ERA (15 inng)	ERA
Zac Gallen, Otters	126	Felix, Bautista, Otters	19	Felix Bautista, Otters	0.50
Spencer Strider, Devils	109	Brusdar Graterol, Tsu	8	Jose LeClerc, What	1.53
Gerritt Cole, Devils	103	Chris Martin, What	8	Chris Martin, What	1.58
Kevin Gausman, What	99	Camilo Doval, Tsu	7	Hunter Harvey, Devils	1.78
Jordan Montgomery, Beef	95	Bryan Abreu, Otters	6	Brusdar Graterol, Tsu	1.81
Logan Webb, Otters	92	Raisel Iglesias, Beef	5	Robert Stephenson, What	1.89
Zach Eflin, Otters	90	Jason Foley, Tsu	5	Colin Poche, Otters	2.25
Justin Verlander, What	82	Devin Williams, Devils	5	Kevin Kelly, Tsu	2.27
Luis Castillo, Tsu	80	Emmanual Clase, What	4	Jason Foley, Tsu	2.42
		Tim Mayza Devils	3	Yennier Cano, Devils	2.56
		Jhoan Duran, Devils	3		
Hits allowed	н	Total runs allowed	R	Earned runs allowed	ER
Kyle Bradish, What	110	Kevin Gausman, What	70	Kevin Gausman, What	68
Logan Webb, Otters	104	Kyle Bradish, What	63	Kyle Bradish, What	61
Jordan Montgomery, Beef	103	Jordan Montgomery, Beef	58	Jordan Montgomery, Beef	55
Chris Bassitt, Tsu	96	Framber Valdez. Devils	46	Luis Castillo, Tsu	50
Kevin Gausman, What	95	Shane McClanahan, What	44	Framber Valdez, Dev	44
				Shane McClanahan, What	44
Earned runs allowed	UR	Home runs allowed	HR	Bases on balls	BB
Christ Bassitt, Tsu	9	Luis Castillo, Tsu	22	Spencer Strider, Devils	40
George Kirby, Tsu	7	Zac Gallen, Otters	20	Sonny Gray, Beef	39
Justin Topa, Otters	7	Kevin Gausman, What	19	Kevin Gausman, What	36
Bailey Ober, Tsu	7	Logan Webb, Otters	18	Merrill Kelly, Otters	35
Logan Webb, Otters	6	Justin Steele, Otters	18	Gerritt Cole, Devils	35
		I	1	T	1
Games appeared	G	Hit batsmen	Bk	Games lost	L
Bryan Abreu, Otters	36	Justin Steele, Otters	9	Kevin Gausman, What	3-10
Jason Foley, Tsu	35	Framber Valdez. Devils	8	Jordan Montgomery, Beef	4-8
Camilo Doval, Tsu	34	Luis Castillo, Tsu	7	Framber Valdez, Devils	5-8
			1		1

7

6

George Kirby, Tsu

Jordan Montgomery, Beef

33

33

Games started	St	Balks	Bk	W-L Percentage (7 dec)	Pct
Zac Gallen, Otters	17	Justin Steele, Otters	2	Merrill Kelly, Ott 7-0	1.000
Jordan Montgomery, Beef	17	Merrill Kelly, Otters	1	Justin Steele, Ott 10-3	0.769
Four tied with	16	Bailey Ober, Tsu	1	Tyler Glasnow, What 5-2	0.714
Wild pitches	WP	High starter ERA (40 IP)	Bk	High reliever ERA (20 IP)	ERA
Seven tied with	2	Tanner Bibee, Devils		Logan Gilbert, Tsu	7.72
		Shane McClanahan, What		Emilio Pagan, Devils	6.82
Complete games	CG	Max Scherzer, Beef		Hector Neris, What	5.90
Zac Gallen, Otters	1	Pablo Lopez, Beef Sam I		Sam Hentges, Beef	5.72
		Kevin Gausman, What		Gregory Santos, Tsu	4.38



Otters righty **Merrill Kelly** was **undefeated** in 2024 with a 7-0 record and a 4.16 ERA.



Whatever relievers **Jose LeClerc** and **Chris Martin** and second and third among relievers in OAPBA. LeClerc had a 1.53 ERA in middle reliever and Martin had a 1.58 ERA with eight saves.



Brusdar Graderol was the go-to reliever for the runnerup Tsunamis. Graderol appeared in 33 games for the Asians, notching eight saves and a sparkling 1.89 ERA.



All-Star 3b **Austin Riley** combined with Juan Soto to give the Tsunamis plenty of offense. Riley hit 23 HRs and drove in 58 runs.



Otters righthander **Zac Gallen**, a 10-game winner in 2023, was 7-6, but led OAPBA in ERA (3.06), innings pitched (117) and strikeouts (126)

024 OAPBA TEAM TOTALS

									Теа	m Bat	tting								
<u>Team</u>	Avg	<u> 0BP</u>	<u>G</u>	<u>AB</u>		<u>R</u>	<u>H</u>	<u>2B</u>	<u>3B</u>	<u>HR</u>	<u>RBI</u>	<u>BB</u>	<u>K</u>	<u>SB-CS</u>	<u>SH</u>	<u>SF</u>	<u>HB</u>	<u>DP</u>	<u>E</u>
Tsunamis	.257 .3	319	80	2738	4	01	704	178	9	123	398	246	597	80-14	4 11	28	18	60	71
Otters	.246 .3	319	80	2697	4	14	664	154	20	135	395	269	602	142- 1	50	19	30	70	49
Beefers	.232 .	298	80	2637	3	05	613	149	6	106	288	230	560	47-12	75	10	21	41	52
Whatevers	.229 .	315	80	2667	3	64	610	153	15	116	347	280	713	66-1	55	20	65	54	44
Devils	.202 .	276	80	2634	3	29	533	125	10	117	315	232	643	14-2	0	13	40	54	43
<u>Average</u>	.234 .	306	80	2675	3	62	625	152	12	119	349	251	623	70-13	3 4	18	35	56	<u>52</u>
								Та	401 T		Ditabi								
<u>Team</u>	W-L	ER	а а	<u>br</u> G	S	CG	Sh	Sv	tar r IP		Pitchi H	0	ER	HR	BB	SO	HI	3	WP
Otters	<u>54-26</u>		_	•	80	1	3	27	709	-	<u></u> 576		-296	115	235	683	33		3
Tsunamis	45-35				80	0	2	27	720		656		-329	124	217	570	35	5	8
Devils	37-43	4.2	7 28	82	80	0	5	13	669	9.3	597	335	-315	89	260	634	36	5	4
Whatevers	37-43		8 22	78	80	0	8	14	708	3.7	663		-361	135	263	641	18	3	7
Beefers	27-53	4.8	3 29	95	80	0	3	7	68	1.7	642	395	-366	109	249	620	38	3	8
Average	40-40	4.3	0 28	81	80	0	2	18	69	8.0	627	361	-336	114	245	630	32	2	6
Balks Otters 5, T	sunanami	is 1, Bee	ers 1, V	Whateve	ers 0,	Devils	0												
					00		C 1				tching	-		UD					
<u>Team</u>	<u>W-L</u>	<u>ER</u>			<u>GS</u>	<u>CG</u> 1	<u>Sh</u>	<u>Sv</u>	<u>IP</u>		<u>H</u>		<u>ER</u>	<u>HR</u>	<u>BB</u>	<u>SO</u>	<u>HI</u>	_	<u>WP</u>
Otters	38- 19				80	1 0	0 0	0	49 2 452		410		-207 -219	88 71	141 174	469 454	22	-	2 2
Devils Taurania	24-31				80 80	0	2	0	45.		414			. –	174	454 378	24 22		2 4
Tsunamis Beefers	32-21 16 -39	4.3 5.2			80 80	0	2	0 0	40		445 457		-224 -251	84 71	152	370	23		4 6
Whatevers	29-34				80 80	0	8	0	434		4 37 489		-231	. –	1 72	363 460	13		4
Average	30-32	4.5			80 80	0	2	0	46		446		-238	83	156	432	18	-	- - 4
nveruge	50 52	1.5		00	00	U	2	U	10	/.0	110	200	230	05	150	152	10	,	1
									Reli	ef Pito	ching								
Team	W-L	ER	A <u>A</u>	<u>ppr</u>	GS	CG	Sh	Sv	IP		Н	R-	ER	HR	BB	SO	HI	3	WP
Tsunamis	13 -14	3.6	4 2 1	16	0	0	0	27	259	9.7	211	114	-105	40	85	192	13	3	4
Otters	16- 7	3.6	8 20	02	0	0	0	27	217	7.3	166	101	-89	27	94	214	12	L	1
Devils	13-12	3.9	8 20	02	0	0	0	13	217	7.0	182	109	-96	18	86	180	12	2	2
Beefers	11 -14	4.1	8 23	15	0	0	0	7	242	7.7	185	123	-115	38	94	237	12	2	2
Whatevers	8-9	4.5	8 19	98	0	0	0	14	229	9.7	174	94	-80	38	91	181	(5	3
Average	12-11	3.7	3 2.	04	0	0	0	18	23.	1.3	181	107	'- 96	33	89	197	1	1	2



Sonny Gray (5-7, 3.61) was the only effective starter for the last place Beefers.



Tsunami starter **George Kirby** had plenty to smile about in 2024, going 7-3, 4.01 and walking only seven batters in 87.7 innings.

2024 MISCELLANEOUS TEAM RESULTS

	Номе					AWAY		
Team		W-L	Pct.	GB	Team		W-L	Pct.
Otters		27-13	.675	5	Otters		27-13	.675
Tsunamis		22-18	.550) 5	Tsunamis		23-17	.575
Whatevers		19-21	.475	5 8	Taz Devils		19-21	.475
Taz Devils		18-22	.450) 9	Whatevers		18-22	.450
Beefers		13-27	.325	5 14	Beefers		14-26	.350

ONE RUN GAMES						
Team	W-L	Pct.				
Otters	19-5	.792				
Whatevers	7-5	.583				
Beefers	14-15	.483				
Taz Devils	8-9	.470				
Tsunamis	10-13	.435				

Games scored 10 runs or more

Otters	7
Tsunamis	6
Taz Devils	4
Beefers	4
Whatevers	3

Times shut outTaz Devils7Beefers5Tsunamis5Whatevers4

Otters

High scoring games

2

Game represents team game number

Beef	ers		Taz	Devils		
Gm	Score	Opponent	Gm	Score	Oppon	ient
5	13-3	Whatevers	2	16-2	Beefei	rs
42	16-4	Otters	9	12-10	Whate	evers
61	12-3	Whatevers	34	14-2	Otters	;
62	13-2	Whatevers	53	10-5	Whate	evers
			68	10-11	Tsuna	mis
Otte	rs					
Gm	Score	Opponent	Wha	tevers		
18	10-1	Beefers	Gm	Score	Oppon	ient
35	10-2	Taz Devils	11s1	0-12	Taz De	evils
48	10-1	Whatevers	15	14-7	Tsuna	mis
51	14-7	Tsunamis	23	14-5	Otters	;
54	13-2	Taz Devils	45	13-5	Otters	:
63	10-3	Whatevers				
70	14-3	Taz Devils	Long	est extra-inning	games	
			Gm	Score	0	Innings
Tsun	amis		49	Tsunamis 7, Beef	fers 6	12
Gm	Score	Opponent	53	Whatevers 2, Tsu	ı 1	12
15	11-7	Beefers				
22	10-1	Otters	6	Whatevers 4, Ott	ers 3	11
25	10-6	Otters	19	Tsunamis 2, Devi	ils 1	11
35	11-4	Whatevers	30	Otters 3, at Tsu 2		11
51	15-1	Beefers	42	Devils 3, Beefers		11
72	11-10	Taz Devils		,		

EXTRA-INNING GAMES

GB

--

4

8

9

13

Team	W-L	Pct.
Otters	2-0	1.000
Whatevers	4-1	.800
Tsunamis	4-2	.667
Taz Devils	1-3	.250
Beefers	0-3	.000

Games allowed 10 runs or more

dunies anowed	to runs of
Otters	6
Beefers	4
Taz Devils	4
Whatevers	3
Tsunamis	3

							2	024 (Otter	s									
	1 1600 46			0	,					Stilw		6	1	= 4 0 4		0			
	half 22-1 8		0						-	0	0			-		0			_
Player	Avg				AB	R	Н	2B	3B		RBI	BB	К	SB-CS			HBP		
Sean Murphy c	.238				160	28	38	8	0	10	20	22	38	0-0	0	0	7	7	3
Freddie Freeman 1		.358			311	50	90	28	1	10	37	28	73	16-2	0	1	6	6	2
Ketel Marte 2b	.183	.277			273	30	50	12	3	11	32	36	72	2-0	0	1	0	7	14
Corey Seager ss	.252	.320	59	2	222	49	56	16	1	18	48	21	48	0-0	0	2	2	10	5
Manny Machado 3b	.252	.287	66	2	206	28	52	14	1	13	38	10	37	1-0	0	0	0	12	4
Christian Yelich, lf	.278	.346	67	2	237	30	66	13	0	10	28	25	54	21-0	0	1	0	2	0
Corbin Carroll cf	.257	.338	76	2	272	57	70	7	7	16	34	30	64	52 -4	0	2	4	3	0
Kyle Tucker rf	.273	.355	78	2	286	51	78	18	3	14	47	38	91	19-1	0	3	0	8	2
Ronald Acuña, dh	.269	.341	79	2	297	45	80	16	2	18	65	32	39	15-7	0	7	4	6	1
Luis Robert cf	.250	.320	35		88	9	22	9	0	4	14	4	26	5-0	0	0	5	2	0
Nico Hoerner if	.241	.276	18		54	5	13	2	0	0	7	3	10	7-0	0	1	0	1	3
Trea Turner ss	.214	.250	14		42	8	9	2	0	3	6	1	6	4-0	0	0	1	0	4
Gunnar Henderson	.198	.271	30		86	10	17	3	2	2	6	8	25	0-0	0	1	1	1	1
Ketel Marte 2b	.177	.235	33		79	8	14	6	1	2	10	6	18	0-0	0	0	0	2	4
Lourdes Gurriell, Jr	149	.167	15		47	4	7	1	0	1	2	1	5	0-0	0	0	0	1	1
Cal Raleigh, c-dh	.140	.204	32	1	00	9	14	2	0	4	9	8	36	0-0	0	0	0	4	2
Zack Geloff, if	.125	.222	5		16	1	2	0	0	1	2	2	8	0-1	0	0	0	0	0
Pitchers	.000	.000	80		0	0	0	0	0	0	0	0	0	0-0	0	0	0	0	7
Team	.246	.319	80	26	97	414	664	154	20	135	395	269	602	142-15	0	19	30	70	49
Pitcher	<u>W-L</u>	<u>ERA</u>	<u>G</u>	<u>GS</u>	<u>CG</u>	<u>Sh</u>	Sv		<u>IP</u>	<u>H</u>		<u>R-ER</u>	<u>HR</u>	BB	<u>so</u>	H	B	<u>WP</u>	
Justin Steele	10-3	4.21	15	15	0	0	0		89.7	76		6-42	18	29	76		9	0	
Merrill Kelly	7-0	4.16	15	15	0	0	0		80.0	66	4	0-37	15	35	75		1	0	
Logan Webb	7-4	.3.15	16	16	0	0	0	1	08.7	104	4	4-38	18	12	92		3	0	
Zac Gallen	7-6	3.08	17	17	1	0	0	1	17.0	73	4	4-40	20	32	126		3	2	
Zach Eflin	6-5	4.18	15	15	0	0	0		88.3	81	4	4-41	13	30	90		5	0	
Tarik Skubal	1-1	9.61	2	2	0	0	0		8.7	10		9-9	4	3	11		1	0	
Starters	38-19	3.78	80	80	1	0	0	4	92.3	410	22	7-207	88	141	469	2	2	2	
Andres Munoz	5-0	3.81	23	0	0	0	1		26.0	20	4	2-11	5	6	34		1	0	
											1								
Felix Bautista	5-1	0.70	27	0	0	0	19		25.7	7		3-2	1	10	36		1	0	
Bryan Abreu	4-3	3.16	36	0	0	0	6		42.7	27		7-15	6	19	42		3	0	
Colin Poche	1-0	2.25	24	0	0	0	0		24.0	16		6-6	1	14	17		1	0	
Justin Topa	1-2	3.71	31	0	0	0	0		34.0	33		1-14	4	14	24		4	0	
Jordan Romano	0-0	7.73	19	0	0	0	1		16.3	18		4-14	5	9	18		0	0	
Matt Brash	0-1	3.00	25	0	0	0	0		30.0	20		1-10	0	15	28		0	0	
Adam Ottavino	0-0	8.18	17	0	0	0	0		18.7	25		7-17	5	7	15		1	1	
Relievers	16-7	3.68	202	0	0	0	27	2	17.3	166	10	1-89	27	94	214	1	1	1	
Team	54-26	3.75	282	80	1	3	27	70	09.7	576	32	8-296	115	235	683	3	3	3	

Balks: Justin Steele 2, Merrill Kelly 1, Adam Ottavino 1, Bryan Abreu 1. Combined shutouts 3

Fi	rst half 2	5-15 , .63	25, + 2	2 gam	es. Se	ľ	2024 A Manag half 20	ger Ci	raig I	Dolan		umulat	tive 45 -	35, .563	8, - 4 g	ames	5.		
Player	Avg				AB	R	Н	2B		HR	RBI	BB	К	SB-CS	Sac		HBP	DP	Е
Yainer Diaz c	.240	.263	51	1	79	21	43	12	0	5	19	6	40	0-0	1	1	0	3	7
Luis Arraez 1b-2b	.293	.304	73	2	80	31	82	17	2	1	36	3	25	1-0	0	3	3	7	6
Yandy Diaz 1b	.286	.320	67	2	48	36	71	16	0	10	35	10	42	1-0	0	4	4	5	0
Luis Arraez 1b-2b	.293	.304	73	2	80	31	82	17	2	1	36	3	25	1-0	0	3	3	7	6
J.P. Crawford ss	.210	.318	71	2	05	24	43	11	0	9	29	32	49	0-0	3	1	1	6	7
Austin Riley 3b	.246	.320	79	2	85	40	70	19	2	21	58	33	75	0-0	0	4	0	6	10
Juan Soto dh	.309	.416	79	3	01	63	93	25	0	23	54	57	50	1-0	0	3	0	7	6
Michael Harris cf	.258	.311	67	1	90	24	49	13	1	3	21	14	46	8-4	4	3	2	3	4
Adolis Garcia rf	.234	.312	73	2	31	36	54	14	0	16	39	27	83	5-1	0	2	0	6	4
Pitchers	∞	∞	80		0	0	0	0	0	0	0	0	0	0-0	0	0	0	0	11
William Contreras c	.305	.382	46		95	10	29	10	0	0	12	11	13	0-0	0	2	2	1	4
Ryan Mountcastle 1b	.305	.329	48		82	9	25	2	1	4	13	3	16	0-0	2	0	0	1	0
Josh Naylor 1b	.274	.324	55	1	57	14	43	20	0	2	17	12	25	0-0	0	3	1	4	0
Nelson Velazquez of	.268	.317	26		97	13	26	7	0	10	21	7	27	0-0	0	0	0	3	4
Bryson Stott if-pr	.235	.279	41		17	11	4	0	0	0	0	1	3	25-3	0	0	0	0	1
Royce Lewis 3b	.233	.262	29	1	16	18	27	2	0	10	22	5	29	3-0	0	1	0	2	5
Bo Naylor c	.226	.405	15	:	31	4	7	2	0	0	2	10	5	1-0	0	1	0	0	2
Jazz Chisholm of	.188	.246	32		64	17	12	2	1	5	11	5	22	4-0	0	0	0	4	2
Jarren Duran of	.179	.212	42		95	6	17	4	1	1	2	4	26	5-1	0	0	0	2	2
Jose Cabellero ss	.138	.263	49		65	24	9	2	1	1	7	6	21	26-4	1	0	5	0	1
Pitchers	8	8	80		0	0	0	0	0	0	0	0	0	0-0	0	0	0	0	6
Team	.257	.319	80	273	38	401	704	178	9	123	398	246	597	80-14	11	28	18	60	71
Pitcher	<u>W-L</u>	<u>ERA</u>	<u>G</u>	<u>GS</u>	<u>CG</u>	<u>Sh</u>	<u>Sv</u>		<u>IP</u>	<u>H</u>		<u>R-ER</u>	<u>HR</u>	<u>BB</u>	<u>so</u>	<u>H</u>	<u>B</u>	<u>WP</u>	
Chris Bassitt	9-5	3.58	16	16	0	0	0	1	03.0	96	5	0-41	15	29	70		2	1	
George Kirby	7-3	4.01	15	15	0	0	0		87.6	91	4	6-38	13	13	70		7	0	
Bailey Ober	4-2	4.11	11	11	0	0	0		61.3	63	3	5-28	7	19	60		3	1	
Luis Castillo	4-5	5.00	16	16	0	0	0		90.0	86	5	4-50	22	26	80		7	0	
Corbin Burnes	5-4	5.00	15	15	0	0	0		77.3	73	4	6-43	17	29	61		2	2	
Max Fried	3-2	5.01	7	7	0	0	0		41.3	36	2	3-23	10	16	37		1	0	
Starters	32-21	4.38	80	80	0	0	0	40	60.6	445	25	4-224	84	132	378	2	2	4	
Danny Columbe	3-1	3.91	26	0	0	0	0		25.3	23	1	2-11	3	10	18		1	0	
Austin Pruitt	3-1	4.82	16	0	0	0	2		18.7	11	1	0-10	5	6	17		2	0	
Kevin Kelly	2-1	2.27	27	0	0	0	2		35.6	27		9-9	4	14	23		0	0	
Jason Foley	2-3	2.42	35	0	0	0	5		44.7	34	1	4-12	3	12	29		1	2	
Gregory Santo	0-1	4.38	23	0	0	0	2		26.7	23	1	3-13	5	10	22		0	0	
Cole Ragans	0-1	4.69	7	0	0	0	1		7.7	15		4-4	2	2	5		0	0	
Brusdar Graterol	1-1	1.81	33	0	0	0	8		39-7	21		8-8	5	13	24		4	0	
Logan Gilbert	1-1	7.72	15	0	0	0	0		28.0	28	2	8-24	7	11	21		5	2	
Camilo Doval	1-4	3.78	34	0	0	0	7		33.4	29	1	6-14	6	7	33		0	0	
Relievers	13-14	3.64	216	0	0	0	27	2	59.7	211	11	4-105	40	85	192	1	3	4	
Team	45-35	4.11	298	80	0	2	27	72	20.3	656	36	8-329	124	217	570	3	5	8	
Balk: Bailey Ober																			

Balk: Bailey Ober

Firs	st half 22	-18, 50	0 - 3	games.	Secon		ager v 5-25, 3			imes. Cun	nulat	ive 37	-43.	.463,	-17	gam	ies.		
Player	Avg	OBP	G	AB	R	Н	2b	3b	HR	RBI	BB	К	SB-	CS	Sac	SF	HBP	DP	Е
Will Smith c	.157	.267	58	185	16	29	6	1	5	24	21	48	0	-0	0	2	8	2	0
Christian Walker 1b	.217	.294	57	129	14	28	9	0	5	15	13	35	2	-0	0	0	1	6	0
Gleyber Torres 2b	.194	.309	64	196	32	38	7	0	7	21	34	35	2	-2	1	3	0	6	3
Francisco Lindor ss	.262	.348	74	237	36	62	12	2	13	32	21	66	16	-3	1	1	11	1	8
Alex Bregman 3b	.242	.344	80	293	43	71	18	5	10	37	45	56		-0	0	3	2	11	8
Yordan Alvarez lf	.232	.354	56	207	39	48	10	1	16	37	28	57	0	-0	0	0	11	2	7
Mike Trout cf -a	.258	.313	39	163	26	42	11	0	14	23	11	54	0	-0	0	0	2	3	0
Luke Raley rf	.276	.382	53	192	37	53	21	2	10	27	15	61	9	-1	0	0	15	3	4
Shohei Ohtani dh-p	.327	.409	67	251	44	82	17	3	23	56	34	71	6	-1	0	0	1	3	0
F																			
Mike Trout cf	.256	.339	40	158	28	40	5	0	12	29	15	57	0	-0	0	5	7	3	2
Brendan Donovan 2b	.250	.329	43	140	17	35	8	0	3	13	13	36	2	-1	0	3	5	1	5
Masa Yoshida of	.250	.348	7	20	1	5	0	0	0	0	3	5	0	-0	0	0	0	1	0
George Springer cf	.241	.328	27	54	5	13	3	0	1	5	5	20	3	-1	0	0	2	1	1
Josh Lowe rf-cf	.216	.251	63	208	24	45	20	1	4	20	9	63	12	-0	0	1	1	3	0
Vlad Guerrero Jr.	.183	.252	31	93	9	17	3	0	2	8	8	17	0	-0	0	1	1	6	1
Bobby Witt Jr.	.175	.214	20	40	4	7	2	0	1	2	2	13	4	-1	0	0	0	0	2
Jonah Heim c	.164	.191	43	110	9	18	6	0	3	14	4	29	0	-0	0	1	0	3	1
Tommy Edman ss	.141	.165	42	165	6	19	6	0	1	6	4	36	8	-4	3	0	0	1	2
Whit Merrifield if	.000	.158	10	16	0	0	0	0	0	0	3	5	1	-1	0	0	0	1	0
Jerred Kelenic of	.000	.000	2	5	0	0	0	0	0	0	0	3	0	-0	0	0	0	0	0
Pitchers																			
	00	8	80	0	0	0	0	0	0	0	0	0	0	-0	0	0	0	0	0
Team	∞ .229	∞ .315	80 80	0 2667	0 364	0 610	0 153	-	0 116		0 8 0	0 713		-0 - 15	0 5			0 54	0 44
Team <u>Pitcher</u>					364	-	153	15	-		80	713			5			54	
	.229	.315	80	2667	364	610	153 <u>IP</u>	15	116	347 2	80 <u>1</u>	713	66	-15	5	20	65	54	
<u>Pitcher</u>	.229 <u>W-L</u>	.315 <u>ERA</u>	80 <u>G</u>	2667 <u>GS</u>	364 <u>CG</u>	610 <u>Sh Sv</u>	153 <u>IP</u> 81	15 1.0	116 <u>Н</u>	347 2 <u>R-EF</u>	80 <u>R F</u>	713 <u>IR</u>	66 <u>BB</u>	-15 <u>SO</u>	5	20 <u>IB</u>	65 <u>WP</u>	54	
<u>Pitcher</u> Justin Verlander	.229 <u>W-L</u> 7-4	.315 <u>ERA</u> 4.56	80 <u>G</u> 13	2667 <u>GS</u> 13	364 <u>CG</u> 0	610 <u>Sh Sv</u> 0 0	153 <u>IP</u> 81 85	15 1.0	116 <u>Н</u> 81	347 2 <u>R-EF</u> 42-41	80 <u>E</u>	713 <u>IR</u> 17	66 <u>BB</u> 25	-15 <u>SO</u> 82	5	20 <u>IB</u> 0	65 <u>WP</u> 2	54	
<u>Pitcher</u> Justin Verlander Kyle Bradish	.229 <u>W-L</u> 7-4 7-5	.315 ERA 4.56 6.41	80 <u>G</u> 13 15	2667 <u>GS</u> 13 15	364 <u>CG</u> 0 0	610 <u>Sh</u> <u>Sv</u> 0 0 0 0	153 <u>IP</u> 81 85 56	15 1.0 5.7 5.3	116 <u>H</u> 81 110	347 2 <u>R-EF</u> 42-41 63-61	80 <u>R H</u>	713 <u>IR</u> 17 18	66 <u>BB</u> 25 31	-15 <u>SO</u> 82 70	5	20 <u>IB</u> 0 1	65 <u>WP</u> 2 1	54	
<u>Pitcher</u> Justin Verlander Kyle Bradish Tyler Glasnow Shohei Ohtani Kevin Gausman	.229 <u>W-L</u> 7-4 7-5 5-2 3-4 3-10	.315 ERA 4.56 6.41 4.15 3.09 6.68	 80 <u>G</u> 13 15 10 11 15 	2667 <u>GS</u> 13 15 10 11 15	364 <u>CG</u> 0 0 0	610 <u>Sh</u> <u>Sv</u> 0 0 0 0 0 0 0 0 0 0	153 <u>IP</u> 81 85 56 67 91	15 1.0 5.7 5.3 7.0 1.7	116 <u>H</u> 81 110 53 58 95	347 2 <u>R-EF</u> 42-41 63-61 28-26 23-23 70-68	80 <u><u></u><u></u><u></u> <u></u> <u></u> <u></u> <u></u> <u></u> <u></u> <u></u> <u></u> <u></u> <u></u> <u></u></u>	713 IR 17 18 8 12 19	66 <u>BB</u> 25 31 19 28 36	-15 <u>S0</u> 82 70 61 69 99	5	20 IB 0 1 0 5 2	65 <u>WP</u> 2 1 1 0 0	54	
<u>Pitcher</u> Justin Verlander Kyle Bradish Tyler Glasnow Shohei Ohtani Kevin Gausman Shane McClanahan	.229 <u>W-L</u> 7-4 7-5 5-2 3-4 3-10 2-6	.315 ERA 4.56 6.41 4.15 3.09 6.68 7.07	 80 <u>G</u> 13 15 10 11 15 10 	2667 <u>GS</u> 13 15 10 11 15 10 11	364 <u>CG</u> 0 0 0 0 0 0 0 0	610 <u>Sh</u> <u>Sv</u> 0 0 0 0 0 0 0 0 0 0 0 0 0 0	153 <u>IP</u> 81 85 67 91 56	15 1.0 5.7 5.3 7.0 1.7 5.0	116 <u>H</u> 81 110 53 58 95 60	347 2 <u>R-EF</u> 42-41 63-61 28-26 23-23 70-68 44-44	80 <u>E</u> E	713 IR 17 18 8 12 19 16	66 <u>BB</u> 25 31 19 28 36 23	-15 <u>S0</u> 82 70 61 69 99 43	5	20 <u>IB</u> 0 1 0 5 2 1	65 <u>WP</u> 2 1 1 0 0 0	54	
<u>Pitcher</u> Justin Verlander Kyle Bradish Tyler Glasnow Shohei Ohtani Kevin Gausman Shane McClanahan Sandy Alcantara	.229 <u>W-L</u> 7-4 7-5 5-2 3-4 3-10 2-6 1-0	.315 ERA 4.56 6.41 4.15 3.09 6.68 7.07 1.35	 80 <u>G</u> 13 15 10 11 15 10 1 10 1 	2667 <u>GS</u> 13 15 10 11 15 10 1 10 1	364 <u>CG</u> 0 0 0 0 0 0 0 0 0 0	610 <u>Sh</u> Sv 0 0 0 0 0 0 0 0 0 0 0 0 0 0 0	153 IP 81 85 56 67 91 56 6	15 1.0 5.7 5.3 7.0 1.7 5.0 5.7	116 <u>H</u> 81 110 53 58 95 60 60 6	347 2 <u>R-EF</u> 42-41 63-61 28-26 23-23 70-68 44-44 1-1	80 <u><u></u><u></u> <u></u> <u></u> <u></u> <u></u> <u></u> <u></u> <u></u></u>	713 IR 17 18 8 12 19 16 0	66 <u>BB</u> 25 31 19 28 36 23 3	-15 <u>S0</u> 82 70 61 69 99 43 3	5	20 <u>IB</u> 0 1 0 5 2 1 0	65 <u>WP</u> 2 1 1 0 0 0 0 0	54	
Pitcher Justin Verlander Kyle Bradish Tyler Glasnow Shohei Ohtani Kevin Gausman Shane McClanahan Sandy Alcantara Brandon Woodruff	.229 <u>W-L</u> 7-4 7-5 5-2 3-4 3-10 2-6 1-0 1-3	.315 ERA 4.56 6.41 4.15 3.09 6.68 7.07 1.35 4.41	80 <u>G</u> 13 15 10 11 15 10 1 5	2667 <u>GS</u> 13 15 10 11 15 10 1 5	364 <u>CG</u> 0 0 0 0 0 0 0 0 0 0 0 0	610 <u>Sh</u> <u>Sv</u> 0 0 0 0 0 0 0 0 0 0 0 0 0 0 0	153 <u>IP</u> 81 85 56 67 91 56 6 34	15 1.0 5.7 5.3 7.0 1.7 5.0 5.7 5.7 4.7	116 <u>H</u> 81 110 53 58 95 60 6 26	347 2 <u>R-EF</u> 42-41 63-61 28-26 23-22 70-68 44-44 1-1 17-17	80 <u>E</u> E E E E E E E E	713 IR 17 18 8 12 19 16 0 7	66 <u>BB</u> 25 31 19 28 36 23 3 7	-15 <u>S0</u> 82 70 61 69 99 43 3 33	5 <u>H</u>	20 <u>IB</u> 0 1 0 5 2 1 0 3	65 <u>WP</u> 2 1 1 0 0 0 0 0 0	54	
<u>Pitcher</u> Justin Verlander Kyle Bradish Tyler Glasnow Shohei Ohtani Kevin Gausman Shane McClanahan Sandy Alcantara	.229 <u>W-L</u> 7-4 7-5 5-2 3-4 3-10 2-6 1-0	.315 ERA 4.56 6.41 4.15 3.09 6.68 7.07 1.35	 80 <u>G</u> 13 15 10 11 15 10 1 10 1 	2667 <u>GS</u> 13 15 10 11 15 10 1 10 1	364 <u>CG</u> 0 0 0 0 0 0 0 0 0 0	610 <u>Sh</u> Sv 0 0 0 0 0 0 0 0 0 0 0 0 0 0 0	153 <u>IP</u> 81 85 56 67 91 56 6 34	15 1.0 5.7 5.3 7.0 1.7 5.0 5.7 5.7 4.7	116 <u>H</u> 81 110 53 58 95 60 60 6	347 2 <u>R-EF</u> 42-41 63-61 28-26 23-23 70-68 44-44 1-1	80 <u>E</u> E E E E E E E E	713 IR 17 18 8 12 19 16 0 7	66 <u>BB</u> 25 31 19 28 36 23 3	-15 <u>S0</u> 82 70 61 69 99 43 3	5 <u>H</u>	20 <u>IB</u> 0 1 0 5 2 1 0	65 <u>WP</u> 2 1 1 0 0 0 0 0	54	
Pitcher Justin Verlander Kyle Bradish Tyler Glasnow Shohei Ohtani Kevin Gausman Shane McClanahan Sandy Alcantara Brandon Woodruff	.229 <u>W-L</u> 7-4 7-5 5-2 3-4 3-10 2-6 1-0 1-3	.315 ERA 4.56 6.41 4.15 3.09 6.68 7.07 1.35 4.41	80 <u>G</u> 13 15 10 11 15 10 1 5	2667 <u>GS</u> 13 15 10 11 15 10 1 5	364 <u>CG</u> 0 0 0 0 0 0 0 0 0 0 0 0	610 <u>Sh</u> <u>Sv</u> 0 0 0 0 0 0 0 0 0 0 0 0 0 0 0	153 <u>IP</u> 81 85 67 91 56 6 34 479	15 1.0 5.7 5.3 7.0 1.7 5.0 5.7 5.7 4.7	116 <u>H</u> 81 110 53 58 95 60 6 26	347 2 <u>R-EF</u> 42-41 63-61 28-26 23-22 70-68 44-44 1-1 17-17	80 <u>+</u>	713 IR 17 18 8 12 19 16 0 7	66 <u>BB</u> 25 31 19 28 36 23 3 7	-15 <u>S0</u> 82 70 61 69 99 43 3 33	5 <u>H</u>	20 <u>IB</u> 0 1 0 5 2 1 0 3	65 <u>WP</u> 2 1 1 0 0 0 0 0 0	54	
Pitcher Justin Verlander Kyle Bradish Tyler Glasnow Shohei Ohtani Kevin Gausman Shane McClanahan Sandy Alcantara Brandon Woodruff Starters	.229 <u>W-L</u> 7-4 7-5 5-2 3-4 3-10 2-6 1-0 1-3 29.34	.315 <u>ERA</u> 4.56 6.41 4.15 3.09 6.68 7.07 1.35 4.41 5.28	80 <u>G</u> 13 15 10 11 15 10 1 5 80	2667 <u>GS</u> 13 15 10 11 15 10 1 5 80	364 <u>CG</u> 0 0 0 0 0 0 0 0 0 0 0 0 0	610 <u>Sh</u> <u>Sv</u> 0 0 0 0 0 0 0 0 0 0 0 0 0 0 0	153 <u>IP</u> 81 85 67 91 56 6 34 479 29	15 1.0 5.7 5.3 7.0 1.7 5.0 5.7 4.7 0.0	116 <u>H</u> 81 110 53 58 95 60 6 26 26 489	347 2 R-EF 42-41 63-61 28-26 23-23 70-66 44-44 1-1 17-17 388-8	1 1 1 1 1 1 1 1 1 1	713 IR 17 18 8 12 19 16 0 7 97 1	66 <u>BB</u> 25 31 19 28 36 23 3 7 7 72	-15 <u>S0</u> 82 70 61 69 99 43 3 33 460	5 <u>H</u>	20 IB 0 1 0 5 2 1 0 3 I2	65 <u>WP</u> 2 1 1 0 0 0 0 0 4	54	
Pitcher Justin Verlander Kyle Bradish Tyler Glasnow Shohei Ohtani Kevin Gausman Shane McClanahan Sandy Alcantara Brandon Woodruff Starters Emmanuel Clase Jose LeClerc Reynaldo Lopez	.229 <u>W-L</u> 7-4 7-5 5-2 3-4 3-10 2-6 1-0 1-3 29.34 3-1	.315 ERA 4.56 6.41 4.15 3.09 6.68 7.07 1.35 4.41 5.28 3.64 1.53 4.33	BO <u>G</u> 13 15 10 11 15 10 11 5 80 31 26 28	2667 <u>GS</u> 13 15 10 11 15 10 1 5 80 0	364 <u>CG</u> 0 0 0 0 0 0 0 0 0 0 0 0 0	610 <u>Sh</u> <u>Sv</u> 0 0 0 0 0 0 0 0 0 0 0 0 0 0 0	153 <u>IP</u> 81 85 67 91 56 6 34 479 29 29	15 1.0 5.7 5.3 7.0 1.7 5.0 5.7 4.7 0.0	H H 81 110 53 58 95 60 60 6 26 489 21 21	347 2 <u>R-EF</u> 42-41 63-61 28-26 23-22 70-68 44-44 1-1 17-17 388-8 13-12 6-5 16-13	80 <u>1</u>	713 IR 17 18 8 12 19 16 0 7 97 1	66 <u>BB</u> 25 31 19 28 36 23 3 7 72 9 16 16	-15 <u>S0</u> 82 70 61 69 99 43 33 33 460 27	5 <u>H</u>	20 IB 0 1 0 5 2 1 0 3 I2 2	65 <u>WP</u> 2 1 1 0 0 0 0 0 0 4 0	54	
Pitcher Justin Verlander Kyle Bradish Tyler Glasnow Shohei Ohtani Kevin Gausman Shane McClanahan Sandy Alcantara Brandon Woodruff Starters Emmanuel Clase Jose LeClerc Reynaldo Lopez Chris Martin	.229 <u>W-L</u> 7-4 7-5 5-2 3-4 3-10 2-6 1-0 1-3 29.34 3-1 2-1 2-1 1-2	.315 ERA 4.56 6.41 4.15 3.09 6.68 7.07 1.35 4.41 5.28 3.64 1.53 4.33 1.58	BO <u>G</u> 13 15 10 11 15 10 11 5 80 31 26 28 26	2667 <u>GS</u> 13 15 10 11 15 10 1 5 80 0 0 0 0 0 0 0	364 <u>CG</u> 0 0 0 0 0 0 0 0 0 0 0 0 0	610 <u>Sh</u> <u>Sv</u> 0 0 0 0 0 0 0 0 0 0 0 0 0 0 0	153 <u>IP</u> 81 85 56 67 91 56 6 34 479 29 29 29 27 40	15 1.0 5.7 5.3 7.0 1.7 5.0 5.7 1.7 5.0 5.7 1.7 5.0 5.7 7.0 0.7 0.3 7.0 0.0	H 81 110 53 58 95 60 6 26 489 21 18 23 13	347 2 <u>R-EF</u> 42-41 63-61 28-26 23-22 70-68 44-44 1-1 17-17 388-8 13-12 6-5 16-13 9-7	80 <u>1</u>	T13 IR 17 18 8 12 19 16 0 7 10 7 3 7 4	66 <u>BB</u> 25 31 19 28 36 23 3 7 72 9 16 16 2	SO 82 70 61 69 99 43 3 33 460 277 29 233 28	5 <u>H</u>	20 IB 0 1 0 5 2 1 0 3 I2 0 0 1 1 2 0 1 1 1 1 1 1 1 1 1 1 1 1 1	65 <u>WP</u> 2 1 1 0 0 0 0 4 0 2 0 0 0 0 0 0 0 0 0 0 0 0 0	54	
Pitcher Justin Verlander Kyle Bradish Tyler Glasnow Shohei Ohtani Kevin Gausman Shane McClanahan Sandy Alcantara Brandon Woodruff Starters Emmanuel Clase Jose LeClerc Reynaldo Lopez Chris Martin Robert Stephenson	.229 <u>W-L</u> 7-4 7-5 5-2 3-4 3-10 2-6 1-0 1-3 29.34 3-1 2-1 1-2 0-1	.315 ERA 4.56 6.41 4.15 3.09 6.68 7.07 1.35 4.41 5.28 3.64 1.53 4.33 1.58 1.89	BO <u>G</u> 13 15 10 11 15 10 11 5 80 31 26 28 26 28 26 28	2667 <u>GS</u> 13 15 10 11 15 10 1 5 80 0 0 0 0 0 0 0 0 0 0 0 0 0	364 <u>CG</u> 0 0 0 0 0 0 0 0 0 0 0 0 0	610 <u>Sh</u> <u>Sv</u> 0 0 0 0 0 0 0 0 0 0 0 0 0 0 0	153 <u>IP</u> 81 85 56 67 91 56 6 34 479 29 29 29 27 40 33	15 1.0 5.7 5.3 7.0 1.7 5.0 5.7 5.0 5.7 9.0 9.7 9.3 7.0 0.0 3.3	H H 81 110 53 58 95 60 66 26 489 21 18 23 13 33	347 2 <u>R-EF</u> 42-41 63-61 28-26 23-23 70-68 44-44 1-1 17-17 388-8 13-12 6-5 16-13 9-7 8-7	80 <u>k</u> <u>F</u> 1 5 3 4 1 7 21 9 5 3 7 7 7	T13 IR 17 18 8 12 19 16 0 7 10 7 3 7 4 4	66 <u>BB</u> 25 31 19 28 36 23 3 7 72 9 16 16 2 9	-15 <u>S0</u> 82 70 61 69 99 43 3 3 3 460 27 29 23 28 28	5 <u>H</u>	20 IB 0 1 0 5 2 1 0 3 I2 0 0 1 0 1 0 3 I2 0 0 1 0 3 I2 0 0 1 1 1 1 1 1 1 1 1 1 1 1 1	65 <u>WP</u> 2 1 1 0 0 0 0 0 4 0 0 0 0 0 0 0 0 0 0 0 0 0	54	
Pitcher Justin Verlander Kyle Bradish Tyler Glasnow Shohei Ohtani Kevin Gausman Shane McClanahan Sandy Alcantara Brandon Woodruff Starters Emmanuel Clase Jose LeClerc Reynaldo Lopez Chris Martin Robert Stephenson Hector Neris	.229 <u>W-L</u> 7-4 7-5 5-2 3-4 3-10 2-6 1-0 1-3 29.34 3-1 2-1 1-2 0-1 0-1	.315 ERA 4.56 6.41 4.15 3.09 6.68 7.07 1.35 4.41 5.28 3.64 1.53 4.33 1.58 1.89 5.90	BO <u>G</u> 13 15 10 11 15 10 11 5 80 31 26 28 31 26 28 31	2667 <u>GS</u> 13 15 10 11 15 10 1 5 80 0 0 0 0 0 0 0 0 0 0 0 0 0	364 <u>CG</u> 0 0 0 0 0 0 0 0 0 0 0 0 0	610 <u>Sh</u> <u>Sv</u> 0 0 0 0 0 0 0 0 0 0 0 0 0 0 0	153 <u>IP</u> 81 85 56 67 91 56 6 34 479 29 29 29 27 40 33 39	15 1.0 5.7 5.3 7.0 1.7 5.0 5.7 1.7 9.0 9.7 9.3 7.0 9.3 3.3 9.7	H H 81 110 53 58 95 60 6 26 489 21 18 23 13 33 45	347 2 R-EF 42-41 63-61 28-26 23-23 70-66 44-44 1-1 17-17 388-8 13-12 6-5 16-13 9-7 8-7 29-26	80 <u>1</u> <u>1</u> <u>1</u> <u>1</u> <u>5</u> <u>3</u> <u>4</u> <u>1</u> <u>7</u> <u>7</u> <u>5</u> <u>7</u> <u>7</u> <u>5</u> <u>7</u> <u>7</u> <u>5</u>	T13 IR 17 18 8 12 19 16 0 7 1 7 3 7 4 4 10 10 10 10 10 10 10 10 10 10	66 <u>BB</u> 25 31 19 28 36 23 3 7 72 9 16 16 2 9 24	-15 <u>S0</u> 82 70 61 69 99 43 3 3 3 460 277 29 23 28 28 30	5 <u>H</u>	20 IB 0 1 0 5 2 1 0 3 I2 0 0 1 0 1 0 1 0 3 I2 0 1 1 0 1 1 0 1 1 0 1 1 1 1 1 1 1 1 1 1 1 1 1	65 <u>WP</u> 2 1 1 0 0 0 0 0 0 4 0 0 0 0 0 0 0 0 1	54	
Pitcher Justin Verlander Kyle Bradish Tyler Glasnow Shohei Ohtani Kevin Gausman Shane McClanahan Sandy Alcantara Brandon Woodruff Starters Emmanuel Clase Jose LeClerc Reynaldo Lopez Chris Martin Robert Stephenson Hector Neris Wandy Peralta	.229 W-L 7-4 7-5 5-2 3-4 3-10 2-6 1-0 1-3 29.34 3-1 2-1 2-1 1-2 0-1 0-1 0-2	.315 ERA 4.56 6.41 4.15 3.09 6.68 7.07 1.35 4.41 5.28 3.64 1.53 4.33 1.58 1.89 5.90 2.93	BO <u>G</u> 13 15 10 11 15 10 11 5 80 31 26 28 31 26 28 31 28	2667 <u>GS</u> 13 15 10 11 15 10 1 5 80 0 0 0 0 0 0 0 0 0 0 0 0 0	364 <u>CG</u> 0 0 0 0 0 0 0 0 0 0 0 0 0	610 <u>Sh</u> <u>Sv</u> 0 0 0 0 0 0 0 0 0 0 0 0 0 0 0	153 IP 81 85 56 67 91 56 6 34 479 29 29 29 27 40 33 39 30	15 1.0 5.7 5.3 7.0 1.7 5.0 5.7 1.7 9.3 7.0 9.3 7.0 9.3 3.3 9.7 9.7 9.7	H H 81 110 53 58 95 60 6 26 489 21 18 23 13 33 45 21	347 2 R-EF 42-41 63-61 28-26 23-23 70-66 44-44 1-1 17-17 388-8 13-12 6-5 16-13 9-7 8-7 29-26 13-10	80 <u>1</u> <u>1</u> <u>1</u> <u>1</u> <u>1</u> <u>5</u> <u>3</u> <u>4</u> <u>1</u> <u>7</u> <u>7</u> <u>5</u> <u>5</u> <u>7</u> <u>7</u> <u>5</u> <u>5</u> <u>7</u> <u>7</u> <u>5</u> <u>5</u> <u>7</u> <u>7</u> <u>5</u> <u>7</u> <u>7</u> <u>5</u> <u>5</u> <u>7</u> <u>7</u> <u>5</u> <u>5</u> <u>7</u> <u>7</u> <u>7</u> <u>7</u> <u>7</u> <u>7</u> <u>7</u> <u>7</u>	T13 IR 17 18 8 12 19 16 0 7 97 1 7 3 7 4 4 10 3	66 <u>BB</u> 25 31 19 28 36 23 3 7 72 9 16 16 2 9 24 15	-15 <u>S0</u> 82 70 61 69 99 43 33 33 460 27 29 23 28 28 30 16	5 <u>H</u>	20 IB 0 1 0 5 2 1 0 3 2 0 0 1 0 1 0 1 2 0 1 2 0 1 2 1 0 3 2 1 0 3 2 1 0 3 2 1 0 3 2 1 0 3 2 1 0 1 0 3 2 1 0 1 2 1 0 1 2 1 0 1 2 1 0 1 2 1 0 1 2 1 0 1 2 1 0 1 2 1 0 1 2 1 0 1 2 1 0 1 2 1 0 1 2 1 0 1 2 1 0 1 2 1 0 1 2 1 0 1 2 1 0 1 2 1 0 1 2 1 0 1 2 1 1 1 2 1 1 1 2 1 1 1 2 1 1 1 1 1 2 1 1 1 1 1 1 1 1 1 1 1 1 1	65 <u>WP</u> 2 1 1 0 0 0 0 0 0 4 0 0 0 0 0 0 1 0 0 0 0 0 0 0 0 0 0 0 0 0	54	
Pitcher Justin Verlander Kyle Bradish Tyler Glasnow Shohei Ohtani Kevin Gausman Shane McClanahan Sandy Alcantara Brandon Woodruff Starters Emmanuel Clase Jose LeClerc Reynaldo Lopez Chris Martin Robert Stephenson Hector Neris	.229 <u>W-L</u> 7-4 7-5 5-2 3-4 3-10 2-6 1-0 1-3 29.34 3-1 2-1 1-2 0-1 0-1	.315 ERA 4.56 6.41 4.15 3.09 6.68 7.07 1.35 4.41 5.28 3.64 1.53 4.33 1.58 1.89 5.90	BO <u>G</u> 13 15 10 11 15 10 1 5 80 31 26 28 26 28 31 28 31	2667 <u>GS</u> 13 15 10 11 15 10 1 5 80 0 0 0 0 0 0 0 0 0 0 0 0 0	364 <u>CG</u> 0 0 0 0 0 0 0 0 0 0 0 0 0	610 <u>Sh</u> <u>Sv</u> 0 0 0 0 0 0 0 0 0 0 0 0 0 0 0	153 IP 81 85 56 67 91 56 6 34 479 29 29 27 40 339 30 229	15 1.0 5.7 5.3 7.0 1.7 5.0 5.7 1.7 9.0 9.7 9.3 9.7 9.0 9.7 9.0 9.7 9.7 9.7 9.7 9.7 9.7 9.7 9.7	H 81 110 53 58 95 60 6 26 489 21 18 23 13 33 45 21 174	347 2 R-EF 42-41 63-61 28-26 23-23 70-66 44-44 1-1 17-17 388-8 13-12 6-5 16-13 9-7 8-7 29-26	80 <u>1</u> <u>F</u> 1 1 5 3 3 4 1 7 2 1 7 2 1 9 5 5 5 5 5 5 5 5 5 5 5 5 5	T13 IR 17 18 8 12 19 16 0 7 7 3 7 4 4 10 3 38	66 <u>BB</u> 25 31 19 28 36 23 3 7 72 9 16 16 2 9 24	-15 <u>S0</u> 82 70 61 69 99 43 3 3 3 460 277 29 23 28 28 30	5 <u>H</u>	20 IB 0 1 0 5 2 1 0 3 I2 0 0 1 0 1 0 1 0 3 I2 0 1 1 0 1 1 0 1 1 0 1 1 1 1 1 1 1 1 1 1 1 1 1	65 <u>WP</u> 2 1 1 0 0 0 0 0 0 4 0 0 0 0 0 0 0 0 1	54	

2024 Whatevers Manager Walt Taylor

Balk: none

Combined shutouts 8

	2024 Tasmanian Devils
	Manager Frank Fumai
First h	alf 19-21 , .475 -6 games. Second half 18-22 , .450 , -14 games. Cumulative 37-43 . .463 , -17 games.

Player	Avg	OBP	G	AB	R	Н	2b	3b	HR	RBI	BB	К	SB-	CS	Sac	SF	HRP	DP	Е
Adley Rutschman c	.187	.258	68	251	22	47	11	0	5	19	24	45		-0	0	3	1	3	3
Paul Goldschmidt 1b	.107	.230	75	279	26	48	13	2	10	30	24	92		-0	0	2	0	6	2
2b Ozzie Albies	.172	.220	75 69	279	20 40	40 66	15 19	2	10	30 45	21	92 62		-0 -1	0	2	0	6	6
															-		-		
Xander Bogaerts ss	.132	.180	75	370	30	49	12	0	8	28	19	48		-0	0	2	3	6	11
Rafael Devers 3b	.225	.340	73	244	45	55	14	0	17	36	29	49		-0	0		14	6	9
Randy Arozarena lf	.202	.289	75	238	27	48	10	1	6	19	22	54		-1	0	2	8	4	1
Brandon Nimmo cf	.245	.330	68	274	36	67	15	1	2	22	26	68	0.	-0	0	0	9	6	2
Aaron Judge rf	.271	.388	56	199	40	54	6	0	26	58	39	76	0	-0	0	2	0	5	3
Pete Alonso dh	.189	.245	69	249	30	47	12	3	15	36	16	69	0	-0	0	1	3	5	3
Anthony Volpe ss	.286	.286	3	7	3	2	0	0	2	2	0	0	1	-0	0	0	0	1	0
Riley Greene cf	.243	.243	9	38	3	9	3	0	0	2	0	12	1	-0	0	0	0	0	0
Teoscar Hernandez of	.240	.281	34	121	14	29	5	0	6	11	7	41	0	-0	0	0	0	3	0
J.T. Realmuto c	.188	.257	13	32	6	6	4	0	2	5	3	9	0-	-0	0	0	0	3	0
Matt Chapman 3b	.167	.375	4	12	4	2	0	0	2	2	2	2	0.	-0	0	0	2	0	0
Andres Gimenez 2b	.143	.217	8	21	1	3	0	0	0	0	2	8	3.	-0	0	0	0	0	0
Kyle Schwarer dh	.111	.111	2	9	0	1	1	0	0	0	0	6	0.	-0	0	0	0	0	0
Jose Altuve 2b	.000	.125	7	2	0	0	0	0	0	0	1	2	0.	-0	0	0	0	0	0
Pitchers	00	00	80	0	0	0	0	0	0	0	0	0	0	-0	0	0	0	0	3
-																			
Team	.202	.276	80	2634	329	533	125	10	117	315	232	643	14	-2	0	13	40	54	43
																			43
<u>Pitcher</u>	.202 <u>W-L</u> 5-6	<u>ERA</u>	80 <u>G</u> 15	2634 <u>GS</u> 15		533 <u>Sh Sv</u> 0 (<u> </u>		<u>H</u>	<u>R-E</u>	<u>R</u> 1		14 <u>BB</u> 40	-2 <u>SO</u> 109		<u>IB</u>	<u>WP</u>		43
<u>Pitcher</u> Spencer Strider	<u>W-L</u>		<u>G</u>	<u>GS</u>	<u>CG</u>	<u>Sh</u> Sv	<u>x IP</u>) 87				<u>R</u> 19	<u>HR</u>	<u>BB</u>	<u>so</u>					43
<u>Pitcher</u>	<u>W-L</u> 5-6	<u>ERA</u> 4.03	<u>G</u> 15	<u>GS</u> 15	<u>CG</u> 0	<u>Sh Sv</u> 0 (<u>7 IP</u>) 87) 87) 88	7.0	<u>H</u> 82	<u>R-E</u> 41-3	<u>R</u> 19 19	<u>HR</u> 16	<u>BB</u> 40	<u>SO</u> 109		<u>IB</u> 5	<u>WР</u> 0		43
<u>Pitcher</u> Spencer Strider Framber Valdez	<u>W-L</u> 5-6 5-7	<u>ERA</u> 4.03 4.50	<u>G</u> 15 16	<u>GS</u> 15 16	<u>СG</u> 0 0	<u>Sh Sv</u> 0 (0 (<u>7 IP</u>) 81) 81) 81	7.0 8.0	<u>Н</u> 82 82	<u>R-E</u> 41-3 41-3	R 1 9 9	HR 16 13	<u>BB</u> 40 40	<u>SO</u> 109 109		<u>IB</u> 5 5	<u>WP</u> 0 0		43
<u>Pitcher</u> Spencer Strider Framber Valdez Clayton Kershaw	<u>W-L</u> 5-6 5-7 4-3	<u>ERA</u> 4.03 4.50 3.38	<u>G</u> 15 16 12	<u>GS</u> 15 16 12	<u>CG</u> 0 0	<mark>Sh Sy</mark> 0 (0 (0 (<u>x IP</u>) 81) 81) 81) 50) 70	7.0 8.0 6.0 6.3	<u>Н</u> 82 82 34	<u>R-E</u> 41-3 41-3 22-2	R 1 99 11 18	HR 16 13 8	<u>BB</u> 40 40 18	<u>SO</u> 109 109 60		1 <u>B</u> 5 5 3	<u>WP</u> 0 0 1		43
<u>Pitcher</u> Spencer Strider Framber Valdez Clayton Kershaw Zack Wheeler	<u>W-L</u> 5-6 5-7 4-3 4-5	ERA 4.03 4.50 3.38 4.48	<u>G</u> 15 16 12 13	<u>GS</u> 15 16 12 13	<u>CG</u> 0 0 0	<u>Sh</u> <u>Sv</u> 0 (0 (0 (0 ($\frac{x}{2} \frac{\mathbf{IP}}{8}$ $\frac{1}{2} 8^{2}$ $\frac{1}{2} 8^{2}$ $\frac{1}{2} 8^{2}$ $\frac{1}{2} 8^{2}$ $\frac{1}{2} 8^{2}$	7.0 8.0 6.0 6.3	<u>H</u> 82 82 34 73	<u>R-E</u> 41-3 41-3 22-2 40-3	R 1 99 11 188 20	HR 16 13 8 13	BB 40 40 18 30	<u>so</u> 109 109 60 64		1 <u>B</u> 5 3 3	<u>WP</u> 0 0 1		43
Pitcher Spencer Strider Framber Valdez Clayton Kershaw Zack Wheeler Gerritt Cole Tanner Bibee	<u>W-L</u> 5-6 5-7 4-3 4-5 4-6	ERA 4.03 4.50 3.38 4.48 3.48	G 15 16 12 13 16	<u>GS</u> 15 16 12 13 16	<u>CG</u> 0 0 0 0	Sh Sv 0 0 0 0 0 0 0 0 0 0 0 0 0 0	Z IP 0 83 0 88 0 56 0 76 0 76 0 43	7.0 8.0 6.0 6.3 3.3 1.7	<u>Н</u> 82 82 34 73 80	<u>R-E</u> 41-3 41-3 22-2 40-3 40-4	R 1 39 31 38 38 30 37	HR 16 13 8 13 11 10	BB 40 40 18 30 35	<u>S0</u> 109 109 60 64 103	ŀ	1B 5 3 3 3	WP 0 0 1 0 0		43
Pitcher Spencer Strider Framber Valdez Clayton Kershaw Zack Wheeler Gerritt Cole Tanner Bibee	<u>W-L</u> 5-6 5-7 4-3 4-5 4-6 2-4	ERA 4.03 4.50 3.38 4.48 3.48 7.99	<u>6</u> 15 16 12 13 16 8	<u>GS</u> 15 16 12 13 16 8	<u>CG</u> 0 0 0 0 0	Sh Sv 0 0 0 0 0 0 0 0 0 0 0 0 0 0 0 0 0 0 0 0	Z IP 0 83 0 88 0 56 0 76 0 76 0 43	7.0 8.0 6.0 6.3 3.3 1.7	<u>Н</u> 82 34 73 80 53	<u>R-E</u> 41-3 41-3 22-2 40-3 40-4 37-3	R 1 39 31 38 38 30 37	HR 16 13 8 13 11 10	BB 40 40 18 30 35 21	<u>so</u> 109 109 60 64 103 40	ŀ	IB 5 3 3 3 2	WP 0 1 0 0 0		43
Pitcher Spencer Strider Framber Valdez Clayton Kershaw Zack Wheeler Gerritt Cole Tanner Bibee	<u>W-L</u> 5-6 5-7 4-3 4-5 4-6 2-4	ERA 4.03 4.50 3.38 4.48 3.48 7.99	<u>6</u> 15 16 12 13 16 8	<u>GS</u> 15 16 12 13 16 8	<u>CG</u> 0 0 0 0 0	Sh Sv 0 0 0 0 0 0 0 0 0 0 0 0 0 0 0 0 0 0 0 0	Z IP 0 81 0 82 0 50 0 50 0 70 0 103 0 43 0 452	7.0 8.0 6.0 6.3 3.3 1.7	<u>Н</u> 82 34 73 80 53	<u>R-E</u> 41-3 41-3 22-2 40-3 40-4 37-3	R 1 39 31 38 30 37 219	HR 16 13 8 13 11 10	BB 40 40 18 30 35 21	<u>so</u> 109 109 60 64 103 40	ŀ	IB 5 3 3 3 2	WP 0 1 0 0 0		43
Pitcher Spencer Strider Framber Valdez Clayton Kershaw Zack Wheeler Gerritt Cole Tanner Bibee Starters	<u>W-L</u> 5-6 5-7 4-3 4-5 4-6 2-4 24-31	ERA 4.03 4.50 3.38 4.48 3.48 7.99 4.36	G 15 16 12 13 16 8 80	<u>GS</u> 15 16 12 13 16 8 80	CG 0 0 0 0 0 0 0 0 0	Sh Sn 0 0 0 0 0 0 0 0 0 0 0 0 0 0 0 0 0 0 0 0 0 0 0 0 0 0 0 0	$\begin{array}{c} \underline{IP} \\ 0 \\ 0 \\ 0 \\ 0 \\ 0 \\ 0 \\ 0 \\ 0 \\ 103 \\ 0 \\ 103 \\ 0 \\ 103 \\$	7.0 8.0 6.3 3.3 1.7 2.0	<u>н</u> 82 34 73 80 53 414	R-E 41-3 41-3 22-2 40-3 40-4 37-3 226- 2	R 1 99 11 188 20 37 219 1	HR 16 13 8 13 11 10 71 1	BB 40 40 18 30 35 21 74	 <u>so</u> 109 109 60 64 103 40 454 	ŀ	1B 5 3 3 2 24	WP 0 1 0 0 0 2		43
Pitcher Spencer Strider Framber Valdez Clayton Kershaw Zack Wheeler Gerritt Cole Tanner Bibee Starters Yennier Cano	<u>W-L</u> 5-6 5-7 4-3 4-5 4-6 2-4 24-31 3-1	ERA 4.03 4.50 3.38 4.48 3.48 7.99 4.36 2.56	G 15 16 12 13 16 8 80 33	<u>GS</u> 15 16 12 13 16 8 80 0	CG 0 0 0 0 0 0 0 0	Sh Sy 0 0 0 0 0 0 0 0 0 0 0 0 0 0 0 0 0 0 0 0 0 0 0 0 0 0	z IP 0 83 0 50 0 50 0 70 0 103 0 42 0 452 0 38 3 23	7.0 8.0 6.3 3.3 1.7 2.0 8.7	<u>н</u> 82 34 73 80 53 414 23	R-E 41-3 41-3 22-2 40-3 40-4 37-3 226-2 16-1	R 2 39 31 38 40 37 219 1 -8	HR 16 13 8 13 11 10 71 1 1	BB 40 40 18 30 35 21 74 11	 <u>S0</u> 109 109 60 64 103 40 454 14 	ŀ	IB 5 3 3 2 24	WP 0 1 0 0 2 0		43
Pitcher Spencer Strider Framber Valdez Clayton Kershaw Zack Wheeler Gerritt Cole Tanner Bibee Starters Yennier Cano Tim Mayza	W-L 5-6 5-7 4-3 4-5 4-6 2-4 24-31 3-1 3-3 2-0 1-0	ERA 4.03 4.50 3.38 4.48 3.48 7.99 4.36 2.56 3.09	<u>G</u> 15 16 12 13 16 8 80 33 22 17 21	<u>GS</u> 15 16 12 13 16 8 80 0 0	CG 0 0 0 0 0 0 0 0	Sh Sv 0 0 0 0 0 0 0 0 0 0 0 0 0 0 0 0 0 0 0 0 0 0 0 0 0 0 0 3	$\begin{array}{c} \mathbf{z} & \mathbf{IP} \\ \mathbf{z} & \mathbf{s} \\ \mathbf{z} \\ \mathbf$	7.0 8.0 6.3 3.3 1.7 2.0 8.7 3.3	<u>н</u> 82 82 34 73 80 53 414 23 10	R-E 41-3 41-3 22-2 40-3 40-4 37-3 226-7 16-1 10-1	R 2 9 9 1 8 8 9 9 9 9 9 9 7 2 1 9 2 1 9 1 - 8 5	HR 16 13 8 13 11 10 71 1 1 1	BB 40 40 18 30 35 21 74 11 7	 <u>SO</u> 109 109 60 64 103 40 454 14 14 	ŀ	IB 5 5 3 3 3 2 2 4 2 1	WP 0 1 0 0 0 0 2 0 0 0		43
Pitcher Spencer Strider Framber Valdez Clayton Kershaw Zack Wheeler Gerritt Cole Tanner Bibee Starters Yennier Cano Tim Mayza Tyler Holton	W-L 5-6 5-7 4-3 4-5 4-6 2-4 24-31 3-1 3-3 2-0	ERA 4.03 4.50 3.38 4.48 3.48 7.99 4.36 2.56 3.09 12.62	<u>G</u> 15 16 12 13 16 8 80 33 22 17	<u>GS</u> 15 16 12 13 16 8 80 0 0 0	CG 0 0 0 0 0 0 0 0 0 0	Sh Sv 0 0 0 0 0 0 0 0 0 0 0 0 0 0 0 0 0 0 0 0 0 0 0 2 0 1	$\begin{array}{c ccccccccccccccccccccccccccccccccccc$	7.0 8.0 6.3 3.3 1.7 2.0 8.7 3.3 0.7	 H 82 82 34 73 80 53 414 23 10 24 	R-E 41-3 41-3 22-2 40-3 40-4 37-3 226-2 16-1 10- 15-1	R 1 99 11 88 00 77 219 1 8 5 5	HR 16 13 8 13 11 10 71 1 1 1 1 1	BB 40 40 18 30 35 21 74 11 7 11	50 109 60 64 103 40 454 14 14 14	ŀ	 IB 5 5 3 3 2 24 2 1 	<u>wp</u> 0 1 0 0 0 0 2 0 0 0 1		43
Pitcher Spencer Strider Framber Valdez Clayton Kershaw Zack Wheeler Gerritt Cole Tanner Bibee Starters Yennier Cano Tim Mayza Tyler Holton Hunter Harvey Emilio Pagan Clay Holmes	W-L 5-6 5-7 4-3 4-5 4-6 2-4 24-31 3-1 3-3 2-0 1-0 2-0 1-3	ERA 4.03 4.50 3.38 4.48 3.48 7.99 4.36 2.56 3.09 12.62 1.78 6.82 2.60	 <u>G</u> 15 16 12 13 16 8 80 33 22 17 21 28 24 	GS 15 16 12 13 16 8 80 0 0 0 0 0 0 0 0 0 0 0 0 0 0	CG 0 0 0 0 0 0 0 0 0 0 0 0 0 0 0 0	Sh Sv 0 0 0 0 0 0 0 0 0 0 0 0 0 0 0 0 0 0 0 0 0 0 0 0 0 0 0 0 0 0 0 0 0 0 0 0	$\begin{array}{c cccc} x & \mathbf{IP} \\ y & 8' \\ y & 5' \\ y & 5' \\ y & 7' \\ y & 10' \\ y & 45' \\ y & 45' \\ y & 45' \\ y & 45' \\ y & 10' \\ y & 2'' \\ y & 2'$	7.0 8.0 6.3 3.3 1.7 2.0 8.7 3.3 0.7 5.3 7.7 7.7	 <u>H</u> 82 82 34 73 80 53 414 23 10 24 22 38 14-9 	R-E 41-3 41-3 22-2 40-3 40-4 37-3 226-2 16-1 10- 15-1 8- 21-2	R 1 99 99 11 88 60 77 219 1 8 5 5 5 5 11 8	HR 16 13 8 13 11 10 71 1 1 1 3 3	BB 40 40 18 30 35 21 74 11 7 11 9 8 15	SO 109 109 60 64 103 40 454 14 14 14 26 24 19	ŀ	 IB 5 5 3 3 2 24 2 1 1 2 3 	<pre>WP 0 0 0 0 1 0 0 0 0 2 0 0 0 0 0 0 0 0 0 0</pre>		43
Pitcher Spencer Strider Framber Valdez Clayton Kershaw Zack Wheeler Gerritt Cole Tanner Bibee Starters Yennier Cano Tim Mayza Tyler Holton Hunter Harvey Emilio Pagan Clay Holmes Devin Williams	W-L 5-6 5-7 4-3 4-5 4-6 2-4 24-31 3-1 3-3 2-0 1-0 2-0 1-3 0-1	ERA 4.03 4.50 3.38 4.48 3.48 7.99 4.36 2.56 3.09 12.62 1.78 6.82 2.60 4.30	 <u>G</u> 15 16 12 13 16 8 80 33 22 17 21 28 24 24 	GS 15 16 12 13 16 8 80 0 0 0 0 0 0 0 0 0 0 0 0 0 0 0 0 0	CG 0 0 0 0 0 0 0 0 0 0 0 0 0 0 0 0 0 0 0	Sh Sx 0 0 0 0 0 0 0 0 0 0 0 0 0 0 0 0 0 0 0 0 0 0 0 0 0 0 0 0 0 0 0 0 0 0 0 0	$\begin{array}{c cccc} x & \mathbf{IP} \\ x & \mathbf{N} \\ y & \mathbf{S} $	7.0 8.0 6.3 3.3 1.7 2.0 8.7 3.3 0.7 5.3 7.7 7.7	<u>н</u> 82 82 34 73 80 53 414 23 10 24 22 38 14-9 18	R-E 41-3 41-3 22-2 40-3 40-4 37-3 226-2 16-1 10- 15-1 8- 21-2 13-1	R 1 199 10 10 10 21 10 10 10 10 10 10 10 10 10 10 10 10 10	HR 16 13 8 13 11 10 71 1 1 1 3 3 4	BB 40 40 18 30 35 21 74 11 7 11 9 8 15 14	SO 109 109 60 64 103 40 454 14 14 14 26 24 19 30	ŀ	 IB 5 5 3 3 2 24 2 1 1 2 3 3 	<pre>WP 0 0 0 0 1 0 0 0 0 0 0 1 0 0 0 0 0 0 0</pre>		43
Pitcher Spencer Strider Framber Valdez Clayton Kershaw Zack Wheeler Gerritt Cole Tanner Bibee Starters Yennier Cano Tim Mayza Tyler Holton Hunter Harvey Emilio Pagan Clay Holmes Devin Williams Jhoan Duran	W-L 5-6 5-7 4-3 4-5 4-6 2-4 24-31 3-1 3-3 2-0 1-0 2-0 1-3 0-1 0-1	ERA 4.03 4.50 3.38 4.48 3.48 7.99 4.36 2.56 3.09 12.62 1.78 6.82 2.60 4.30 3.91	 <u>G</u> 15 16 13 16 8 80 33 22 17 21 28 24 24 21 	GS 15 16 12 13 16 8 80 0 0 0 0 0 0 0 0 0 0 0 0 0 0 0 0 0	CG 0 0 0 0 0 0 0 0 0 0 0 0 0 0 0 0 0 0 0	Sh Sx 0 0 0 0 0 0 0 0 0 0 0 0 0 0 0 0 0 0 0 0 0 0 0 0 0 0 0 0 0 0 0 2 0 3 0 3 0 3	$\begin{array}{c ccccccccccccccccccccccccccccccccccc$	7.0 8.0 6.0 6.3 3.3 1.7 2.0 8.7 3.3 3.3 7.7 7.7 7.7 3.0 5.3	 Н 82 82 34 73 80 53 414 23 10 24 22 38 14-9 18 21 	R-E 41-3 41-3 22-2 40-3 40-4 37-3 226-2 16-1 10: 15-1 8: 21-2 13-1 11-1	R 1 99 10 10 77 219 1 8 5 5 5 1 1 8 1 1	HR 16 13 8 13 11 10 71 1 1 1 1 3 3 4 3	BB 40 40 18 30 35 21 74 11 7 11 9 8 15 14 7	SO 109 60 64 103 40 454 14 14 14 26 24 19 30 22	ŀ	IB 5 5 3 3 2 1 2 1 2 3 3 2 1 2 3 3 2 1 2 3 2	WP 0 0 1 0 0 0 2 0 0 0 0 1 0 0 0 0 0 1		43
Pitcher Spencer Strider Framber Valdez Clayton Kershaw Zack Wheeler Gerritt Cole Tanner Bibee Starters Yennier Cano Tim Mayza Tyler Holton Hunter Harvey Emilio Pagan Clay Holmes Devin Williams Jhoan Duran Shawn Armstrong	W-L 5-6 5-7 4-3 4-5 4-6 2-4 24-31 3-1 3-3 2-0 1-0 2-0 1-3 0-1 0-1 0-2	ERA 4.03 4.50 3.38 4.48 3.48 7.99 4.36 2.56 3.09 12.62 1.78 6.82 2.60 4.30 3.91 3.53	 <u>G</u> 15 16 12 13 16 8 80 33 22 17 21 28 24 24 24 21 12 	GS 15 16 12 13 16 8 80 0 0 0 0 0 0 0 0 0 0 0 0 0 0 0 0 0	CG 0 0 0 0 0 0 0 0 0 0 0 0 0 0 0 0 0 0 0	Sh Sx 0 0 0 0 0 0 0 0 0 0 0 0 0 0 0 0 0 0 0 0 0 0 0 0 0 0 0 0 0 3 0 3 0 3 0 3 0 3 0 3 0 3 0 3 0 3	$\begin{array}{c ccccccccccccccccccccccccccccccccccc$	7.0 8.0 6.3 3.3 1.7 2.0 8.7 5.3 7.7 7.7 3.0 5.3 5.3	 H 82 82 34 73 80 53 414 23 10 24 22 38 14-9 18 21 13 	R-E 41-3 41-3 22-2 40-3 40-4 37-3 226-7 16-1 10- 15-1 8- 21-2 13-1 11-1 6-	R 1 99 10 10 88 00 77 219 1 8 5 5 11 8 1 1 1 6	HR 16 13 8 13 11 10 71 1 1 1 3 3 4 3 1	BB 40 40 18 30 35 21 74 11 7 11 9 8 15 14 7 4	SO 109 60 64 103 40 454 14 14 14 26 24 19 30 22 17	Ŧ	 IB 5 5 3 3 2 24 2 1 1 2 3 2 0 	WP 0 0 1 0 0 0 2 0 0 0 0 1 0 0 0 0 0 0 0 0		43
Pitcher Spencer Strider Framber Valdez Clayton Kershaw Zack Wheeler Gerritt Cole Tanner Bibee Starters Yennier Cano Tim Mayza Tyler Holton Hunter Harvey Emilio Pagan Clay Holmes Devin Williams Jhoan Duran	W-L 5-6 5-7 4-3 4-5 4-6 2-4 24-31 3-1 3-3 2-0 1-0 2-0 1-3 0-1 0-1	ERA 4.03 4.50 3.38 4.48 3.48 7.99 4.36 2.56 3.09 12.62 1.78 6.82 2.60 4.30 3.91	 <u>G</u> 15 16 12 13 16 8 80 33 22 17 21 28 24 24 24 21 12 	GS 15 16 12 13 16 8 80 0 0 0 0 0 0 0 0 0 0 0 0 0 0 0 0 0	CG 0 0 0 0 0 0 0 0 0 0 0 0 0 0 0 0 0 0 0	Sh Sx 0 0 0 0 0 0 0 0 0 0 0 0 0 0 0 0 0 0 0 0 0 0 0 0 0 0 0 0 0 0 0 2 0 3 0 3 0 3	$\begin{array}{c ccccccccccccccccccccccccccccccccccc$	7.0 8.0 6.3 3.3 1.7 2.0 8.7 5.3 7.7 7.7 3.0 5.3 5.3	 Н 82 82 34 73 80 53 414 23 10 24 22 38 14-9 18 21 	R-E 41-3 41-3 22-2 40-3 40-4 37-3 226-2 16-1 10: 15-1 8: 21-2 13-1 11-1	R 1 99 10 10 88 00 77 219 1 8 5 5 11 8 1 1 1 6	HR 16 13 8 13 11 10 71 1 1 1 1 3 3 4 3	BB 40 40 18 30 35 21 74 11 7 11 9 8 15 14 7	SO 109 60 64 103 40 454 14 14 14 26 24 19 30 22	Ŧ	IB 5 5 3 3 2 1 2 1 2 3 3 2 1 2 3 3 2 1 2 3 2	WP 0 0 1 0 0 0 2 0 0 0 0 1 0 0 0 0 0 1		43
Pitcher Spencer Strider Framber Valdez Clayton Kershaw Zack Wheeler Gerritt Cole Tanner Bibee Starters Yennier Cano Tim Mayza Tyler Holton Hunter Harvey Emilio Pagan Clay Holmes Devin Williams Jhoan Duran Shawn Armstrong Relievers	W-L 5-6 5-7 4-3 4-5 4-6 2-4 24-31 3-1 3-3 2-0 1-0 2-0 1-3 0-1 0-2 13-12	ERA 4.03 4.50 3.38 4.48 3.48 7.99 4.36 2.56 3.09 12.62 1.78 6.82 2.60 4.30 3.91 3.53 3.98	 <u>G</u> 15 16 12 13 16 8 80 33 22 17 21 28 24 24 21 12 202 	 GS 15 16 12 13 16 8 80 0 0	CG 0 0 0 0 0 0 0 0 0 0 0 0 0 0 0 0 0 0 0	Sh Sv 0 0 0 0 0 0 0 0 0 0 0 0 0 0 0 0 0 0 0 0 0 0 0 1 0 3 0 0 0 1 0 1	Z IP 0 87 0 88 0 56 0 70 0 103 0 43 0 452 0 38 0 38 0 38 0 38 10 452 0 38 10 25 10 25 10 25 10 25 11 25 12 25 13 217	7.0 8.0 6.0 6.3 3.3 1.7 2.0 8.7 7.7 5.3 7.7 7.7 3.0 5.3 5.3 7.0	 <u>н</u> 82 82 34 73 80 53 414 23 10 24 22 38 14-9 18 21 13 183 	R-E 41-3 41-3 22-2 40-3 40-4 37-3 226-2 16-1 100 15-1 8° 21-2 13-1 11-1 6° 109-9	R 1 99 11 88 40 77 219 1 8 5 5 5 1 1 8 1 1 6 6	HR 16 13 8 13 11 10 71 1 1 1 1 3 4 3 4 3 1 18	BB 40 18 30 35 21 74 11 7 11 7 11 7 11 7 14 7 4 86	SO 109 109 60 64 103 40 454 15 16 20 30 22 17 180	<u>F</u>	IB 5 3 3 2 1 2 1 2 3 2 1 2 3 2 1 2 3 2 0 12	WP 0 0 0 0 0 2 0 0 0 0 0 0 0 0 0 0 0 0 0		43
Pitcher Spencer Strider Framber Valdez Clayton Kershaw Zack Wheeler Gerritt Cole Tanner Bibee Starters Yennier Cano Tim Mayza Tyler Holton Hunter Harvey Emilio Pagan Clay Holmes Devin Williams Jhoan Duran Shawn Armstrong	W-L 5-6 5-7 4-3 4-5 4-6 2-4 24-31 3-1 3-3 2-0 1-0 2-0 1-3 0-1 0-2 13-12	ERA 4.03 4.50 3.38 4.48 3.48 7.99 4.36 2.56 3.09 12.62 1.78 6.82 2.60 4.30 3.91 3.53	 <u>G</u> 15 16 12 13 16 8 80 33 22 17 21 28 24 24 21 12 202 	 GS 15 16 12 13 16 8 80 0 0	CG 0 0 0 0 0 0 0 0 0 0 0 0 0 0 0 0 0 0 0	Sh Sx 0 0 0 0 0 0 0 0 0 0 0 0 0 0 0 0 0 0 0 0 0 0 0 0 0 0 0 0 0 3 0 3 0 3 0 3 0 3 0 3 0 3 0 3 0 3	Z IP 0 87 0 88 0 56 0 70 0 103 0 43 0 452 0 38 0 38 0 38 0 38 10 452 0 38 10 25 10 25 10 25 10 25 11 25 12 25 13 217	7.0 8.0 6.0 6.3 3.3 1.7 2.0 8.7 5.3 0.7 7.7 7.7 5.3 5.3 5.3 7.0	 <u>н</u> 82 82 34 73 80 53 414 23 10 24 22 38 14-9 18 21 13 183 	R-E 41-3 41-3 22-2 40-3 40-4 37-3 226-7 16-1 10- 15-1 8- 21-2 13-1 11-1 6-	R 1 99 11 88 40 77 219 1 8 5 5 5 1 1 8 1 1 6 6	HR 16 13 8 13 11 10 71 1 1 1 1 3 4 3 4 3 1 18	BB 40 18 30 35 21 74 11 7 11 7 11 7 11 7 14 7 4 86	SO 109 60 64 103 40 454 14 14 14 26 24 19 30 22 17	<u>F</u>	 IB 5 5 3 3 2 24 2 1 1 2 3 2 0 	WP 0 0 1 0 0 0 2 0 0 0 0 1 0 0 0 0 0 0 0 0		43

Combined shutouts 5

	First half	12-28	300	13 ga	mes.		Janag	er: R		aborn		s. Cum	ulative	27-53	27 ga	mes.			
Player	Avg	-		U	AB	R	Н	2B		HR	RBI	BB	K	SB-CS	0		HBP	DP	Е
Willson Contreras c	0	.299			175	14	33	8	0	6	20	24	37	0-0	0	1	4	0	3
Matt Olson 1b	.217	.328			276	64	60	11	2	20	52	47	74	0-0	0	3	0	4	1
Marcus Semien 2b	.184				206	19	38	14	0	5	19	15	41	2-0	0	1	0	3	10
Bo Bichette ss	.257	.288	63	1 2	245	22	63	14	0	3	15	11	54	0-1	2	1	0	5	18
Jose Ramirez 3b	.219	.291	73		269	38	59	13	1	7	24	27	55	19-3	0	0	0	2	6
Steven Kwan lf	.245	.269	60) 2	212	21	52	17	0	2	12	7	27	3-3	2	0	0	2	2
Julio Rodriguez cf	.253	.308	72	2	297	38	75	17	1	13	27	2	75	15-2	0	0	2	8	2
Mookie Betts rf	.284	357	73	1	292	53	83	16	0	27	63	31	57	3-3	0	0	2	8	0
Bryce Harper dh	.190	.281	49) 1	168	14	32	12	0	6	14	22	41	0-2	0	2	0	2	0
с т																			
Alex Verdugo, of	.500	.500	9)	4	3	2	1	1	0	0	0	1	0-0	0	0	0	0	0
Chas McCormick lf	.286	.350	15	5	91	17	26	7	0	3	7	5	25	4-1	0	0	4	4	0
Harold Ramirez dh	.273	.318	32	2	99	6	27	3	0	2	6	6	22	1-0	1	1	1	0	0
Maurico Dubon 2b	.271	.271	28	}	59	6	16	5	0	3	8	0	10	0-0	0	0	0	0	0
Isaac Parades dh-2b	.207	.302	41	. 1	11	12	23	7	1	5	8	7	20	0-0	0	0	8	3	2
Wander Franco ss	.182	.206	19)	66	3	12	1	0	1	2	2	8	2-2	0	0	0	3	3
Alejandro Kirk c	.179	.222	30)	67	5	12	3	0	3	13	4	13	0-0	0	1	0	0	2
Pitchers	.000	.000	80)	0	0	0	0	0	0	0	0	0	0-0	0	0	0	0	3
Team	.232	.298	80	26	37	335	613	149	6	106	288	230	560	47-17	5	10	21	41	52
PB- Willson Contrer	as 4. OF a	ssists: B	etts 9,	, Kwa	n 3, J	. Rodr	iguez 2	2, H. F	Ramir	ez 1.									
Pitcher	<u>W-L</u>	<u>ERA</u>	<u>G</u>	<u>GS</u>	<u>CG</u>	<u>Sh</u>	Sv		<u>IP</u>	<u>H</u>		<u>R-ER</u>	<u>HR</u>	<u>BB</u>	<u>so</u>	<u>H</u>	B	WP	
Sonny Gray	5-7	3.61	15	15	0	0	0		89.7	72	3	9-36	12	39	78		2	2	
Jordan Montgomery	7 4-8	.5.42	17	17	0	0	0		91.3	103	5	8-55	14	25	95		6	1	
Aaron Civale	3-4	4.18	11	11	0	0	0		64.7	61	3	1-30	11	18	55		3	2	
Eduardo Rodriguez	1-4	5.68	7	7	0	0	0		38.0	36	2	4-24	3	20	35		2	0	
Pablo Lopez	1-4	6.70	9	9	0	0	0		47.0	59	4	0-35	8	16	40		4	0	
Shane Bieber	1-5	5.36	9	9	0	0	0		50.3	58	3	5-30	10	14	24		2	1	
Max Scherzer	1-7	6.96	12	12	0	0	0		53.0	68	4	5-41	13	22	56		4	0	
Starters	16-39	5.21	80	80	0	3	0	43	34.0	457	27	2-251	71	155	383	2	3	6	
Raisel Iglesias	5-4	3.04	28	0	0	0	5		26.7	18	1	2-9	2	6	32		1	0	
Evan Phillips	2-4	4.32	25	0	0	0	2		25.0	17	1	3-12	7	9	25		1	0	
A.J. Minter	1-0	3.42	22	0	0	0	0		23.7	16	1	1-9	5	5	25		0	0	
Michael King	1-0	4.37	24	0	0	0	0		35.0	31	1	7-17	6	12	34		2	0	
Sam Hentges	1-0	5.72	24	0	0	0	0		28.3	22	1	8-18	5	14	14		0	0	
Erik Swanson	1-1	2.70	27	0	0	0	0		36.7	25	1	2-11	2	17	28		0	0	
Phil Maton	0-0	4.21	21	0	0	0	0		25.7	20	1	2-12	2	11	34		4	0	
Enyel de lo Santos	0-2	8.81	17	0	0	0	0		15.3	17	1	5-15	3	10	12		2	1	
Jason Adam	0-3	3.45	27	0	0	0	0		31.3	19	1	3-12	6	10	33		2	1	
Relievers	11-14	4.18	215	0	0	0	7	24	47.7	185	12	3-115	38	94	237	1	2	2	
Team	27-53	4.83	295	80	0	3	7	68	81.7	642	39	5-366	109	249	620	3	5	8	

Combined shutouts 3

OAPBA TRADE LOG 2024 SEASON

There was only one trade deal preceding and during the 2024 season. The Devils shipped Mookie Betts and their 14th round draft pick to the Beefers in exchange for CF Brandon Nimmo and the Beefers fourth-round pick. The Devils used the draft pick to acquire reliefer Yennier Cano, who had an outstanding season for the Devils while the rebuilding Beefers land outfielder Steven Kwan with their 14th round pick from the Devils

Date	Team/players traded	for	Team/players traded
1/15/24	Beefers CF Brandon Nimmo 4 th rd draft pick (#16)		Taz Devils RF Mookie Betts 14 th rd draft pick (#67)

2024 OAPBA DRAFT WINTER PARK LIBRARY

OAPBA conducted its 2024 draft on Saturday, March 2, 2024, at the Winter Park Public Library. The draft began promptly at 11:30 a.m. and was over in less than two hours.

For the '24 draft, each of OAPBA's five teams drafted from the **American League.** The draft order for the 2024 remained in reverse order of finish from the previous season.



Rod Caborn's Beefers, last-place finishers in the '23 season, picked Seattle CF **Julio Rodriguez**. Jonathan Stilwell's Otters, OABPA's pre-

season favorite for the '24 season, went for Orioles **SS-3b Gunnar Henderson**, followed by Frank Fumai's Taz Devils, who grabbed highly rated C **Adley Rutschman** of Baltimore.

Craig Dolan's Asian Tsunamis, with the fourth pick in the draft, was the first team to draft a pitcher, going for Seattle starter **George Kirby**. Walt Taylor's championship Whatevers then wasted no time taking generational player SS **Bobby Witt** of Kansas City to complete the first round.

OAPBA managers drafted 13 players from both Tampa Bay and Seattle. Craig Dolan selected five Mariners for the Tsunamis and Otters manager Jonathan Stilwell also took five Mariners, including three from the Seattle bullpen. Both Walt Taylor's Whatevers and Rod Caborn's Beefers each picked up four Tampa Bay Rays.



OAPBA managers at 2024 draft: (back row standing L to R) **Craig Dolan**, Asian Tsunamis, **Walt Taylor**, Whatevers, **Rod Caborn**, Beefers. Seated: **Jonathan Stilwell**, Otters. Foreground: **Frank Fumai**, Taz Devils.

The Asians became the first team in OAPBA history to draft a pair of brothers, selecting Guardians 1b **Josh Naylor** and his brother, C **Bo Naylor**.

There were no pre-draft surprise trades preceding the 2024 draft. The only predraft trade occurred in early January, when the Beefers sent their fourth-round draft pick and Brandon Nimmo to the Taz Devils in exchange for OF Mookie Betts and the Devils 14th round draft pick.

The first-round picks in the OAPBA 2024 draft:

1 Beefers CF Julio Rodriguez, Seattle

- 2 Otters IF Gunnar Henderson, Baltimore
- 3 Taz Devils C Adley Rutschman, Baltimore
- 4 Tsunamis SP George Kirby, Seattle
- 5 Whatevers SS Bobby Witt, KC

Beefers	Otters	Taz Devils	Tsunamis	Whatevers
Caborn	Stilwell	Fumai	Dolan	Taylor
CF Julio Rodriquez, Seattle	2 IF Gunnar Henderson, Balt	3 C Adley Rutschman, Balt	4 SP George Kirby, Seattle	SS Bobby Witt, KC
SP Sonny Gray, Minn	7 SP Zack Eflin, TB	8 RP Tyler Holton, Det	9 3b Royce Lewis, Minn	10 C Jonah Heim, Tex
1 OF Chas McCormick, Hou	12 RP Bryan Abreu, Hou	13 3b Matt Chapman, Tor	14 SP Luis Castillo, Seattle	15 SP Kyle Bradish, Balt
6 Devils SP Tyler Biebee, Cleve	17 Clsr Felix Bautista, Balt	18 RP Yennier Cano, Balt	19 RP Jason Foley, Det	20 SP Kevin Gausman, Tor
1SP Aaron Civale, TB	22 RP Justin Topa, Seattle	23 RP Shawn Armstrong, TB	24 C Yannier Diaz, Hou	25 SP Justin Verlander, Hou
6 SP Pablo Lopez, Minn	27 C Cal Raleigh, Seattle	28 RF Teoscar Hernandez, Seattle	29 1b Josh Naylor, Cleve	30 SP Tyler Glasnow, TB
1 LF Evan Carter, Texas	32 RP Colin Poche, TB	33 RP Emilio Pagan, Minn	34 RP Danny Coulombe, Balt	35 RP Hector Neris, Hou
6 RP Enyel de los Santos, Cleve	37 SP Tyler Skubal, Det	38 Clsr Jhoan Duran, Minn	39 RP Kevin Kelly, TB	RP Robert Stephenson, TB
1 RP Phil Maton, Hou	42 RP Matt Brash, Seattle	43 RP Caleb Thielbar, Minn	44 1b Yandy Diaz, TB	45 RF Josh Lowe, TB
6 RP Eric Swanson, Tor	47 RP Andres Munoz, Seattle	48 CF Riley Greene, Detroit	49 SP Bailey Ober, Minn	RP Jose LeClerc, Texas
i1 RP Michael King, NYY	52 1b Spencer Torkelson, Det	53 SS Anthony Volpe, NYY	54 SS J.P. Crawford, Seattle	55 RP Wandy Peralta, NYY
i6 RP Jason Adam, TB	57 2b Zack Gelof, Oakland	58 RP Clay Holmes, NYY	59 RP Gregory Santos, CWS	60 RP Reynaldo Lopez, Clev
b Isaac Parades, TV	62 SP Bryan Woo, Seattle	63 2b Andres Gimenez, Cleve	69 IF Jose Caballero, Seattle	65 Masataka Yoshida, Bos
i6 Util Mauricio Dubon, Hou	67 SP Grayson Rodriguez, Balt	68 Beefers SS Wander Franco, TB	69 SP Cole Ragans, KC	70 IF Gleyber Torres, NYY
1 SP Eduardo Rodriguez, Det	72 SP Joe Ryan, Minn	73 3b Justin Turner, Bos	74 SP Logan Gilbert, Seattle	75 OF Luke Raley, TB
6 LF Steven Kwan, Cleve	Complete	Complete	77 OF Jarren Duran, Bos	Complete
8 1b Harold Ramirez, TB	Complete	Complete	79 1b Ryan Mountcastle, Balt	Complete
Complete	Complete	Complete	80 C Bo Naylor, Cleve	Complete
Complete	Complete	Complete	81 OF Nelson Velazquez, KC	Complete
Complete	Complete	Complete	82 RP Austin Pruitt, Oak	Complete
	Teams may continue drafti	ng at this point by cutting a player	and drafting another player	
3 Dropped P Taylor Rogers, FG; Added RP Sam Hengtes, Cleve	84 Done	85 Dropped SP Adrian Sampson; added SP Chris Sale, Bos, Done	86 Done	87 Dropped OF Mark Canha Milw; added OF Jarred Kelenic, Seattle, Done
8 Dropped RP Ryan Pressly, lou; Added C Alejandro Kirk,	89	90	91	92

2024 HIGHLIGHTS

Game number refers to the game number for the team listed

Two or more home runs in one game

1 WU U		game		
<u>Gm</u>	<u>Batter</u>	<u> Opp</u>	<u>HR</u>	Notes
2	Rafael Devers, Dev	Beef	2	16-2 win over Beefers
2	Pete Alonso, Dev	Beef	2	16-2 win v Beefers
5	Julio Rodriguez, Beef	What	2	13-3 win v What
7	Nelson Velasquez, Tsu	Ott	2	3R HR and 2R HR, 5 RBIs in 6-2 win over Otters
8	Austin Riley, Tsu	What	2	2R shot in bottom of 10 th gave Tsu a 9-7 win
9	Julio Rodriguez, Beef	Ott	2	7-4 loss to Otters
10	Yordan Alvarez, What	Dev	2	6-2 win over Devils
10	Julio Rodriguez, Beef	Ott	2	2R HR, solo HR in 7-3 loss to Otters
11	Austin Riley, Tsu	What	2	Two solo HRs in 14-7 loss to Whats
11	Pete Alonso, Dev	What	2	12-10 win v What
13	Mike Trout,What	Tsu	3	2R HR, two solo HRs in 9-7, 10-inning loss to Tsunamis
15	Austin Riley, Tsu	Beef	2	GS HR, solo HR, both off Max Scherzer in 11-7 win
15	Shohei Ohtani, What	Tsu	2	Two three-run HRs in 14-7 win over Tsunamis
17	Royce Lewis, Tsu	Dev	2	Tsunamis lost to Devils 8-4
18	Chas McCormick, Beef	Tsu	2	Drove in five runs in 6-0 shutout win
20	Paul Goldschmdit, Dev	Beef	2	2R HR, solo HR, both off Shane Bieber in 7-6 Devils win
23	Christian Walker, Wha	t Ott	3	5-5, 7 RBIs to lead Whats to 14-5 win over Otters
23	Mookie Betts, Beef	Tsu	2	Two solo homers in 6-4 loss to Asians
26	Mookie Betts, Beef	Tsu	2	Two solo homers in 7-6 loss to Tsunamis
36	Shohei Ohtani, What	Tsu	2	Whatevers Kyle Bradish shut down Tsunamis 5-1
38	Pete Alonso, Dev	Tsu	2	Led Devils to 5-3 win over Tsunamis
42	Willson Contreras, Bfr	Ott	2	Two two-run HR, 6 RBIs in 16-4 win v Otters
42	Matt Olson, Beef	Ott	2	3R HR, solo homer in 16-4 win over Otters
44	Aaron Judge, Dev	Beef	2	Solo HR off Max Scherzer; 2R HR off RAisel Iglesias in 6-4 win
45	Aaron Judge, Dev	Ott	2	Otters defeated Devils 9-6
45	Shohei Ohtani, What	Ott	3	Led Whats to 13-5 win over Otters
47	Juan Soto, Tsu	Beef	2	Two solo HRs, inc leadoff HR, in 8-7, 10-inning win v Beefers
52	Corbin Carroll, Ott	Tsu	2	Included leadoff HR off Corbin Burnes as Otters won 14-7
54	Matt Olson, Beef	Tsu	2	2R HR, solo HR, both off Luis Castillo in 9-8 Beef win
54	Paul Goldschmidt, Dev	What	2	Devils beat Whatevers 7-6
59	Rafael Devers, Dev	Beef	2	3-3, 4 RBI, 2R HR off Pablo Lopez, 2R HR off Jason Adam in 9-5 win
60	Mookie Betts, Beef	What	2	3R HR off Brandon Wooduff, solo HR off Stephenson, Beefs won 6-5
62	Julio Rodriguez, Beef	What	2	13-2 win v What
63	JP Crawford, Tsu	What	2	Backed up Chris Bassit six-inning stint for 4-2 win over Whats
65	Corey Seager, Ott	What	2	Hit 3R HR and solo HR as Otters came from behind for 8-7 win
65	Yordan Alvarez, What	Ott	2	Whatevers lost to Otters 10-3
66	Francisco Lindor, What	Ott	2	Otters won 8-2
68	Corey Seager, Ott	Dev	2	Driving force behind 5-2 win over Tazzies
76	Xander Bogaerts, Dev	What	2	Led Devils to 8-5 win over Whats
77	Mauricio Dubon, Beef	Dev	2	Solo HR off Framber Valdez, 2R HR off Jason Adam; Devils won 9-5
78	Luke Raley, What	Dev	2	Gave What starter Kevin Gausman all necessary runs in 6-0 win at Devils
	2 ·			2

Five or more RBI in one game

<u>Gm</u>	Batter	<u>RBIs</u>	<u>Notes</u>
3	Trevor Story, Tsu	5	2R HR, 2R double, RBI single) in 8-6 loss to Devils
7	Nelson Velasquez, Tsu	5	Hit 3R HR and 2R HR in 6-2 win over Otters
15	Shohei Ohtani, What	6	Two 3R homers in 14-7 win over Tsunamis
18	Chas McCormick, Beef	5	Hit a pair of homers, 2R double in 6-0 shutout win over Tsunamis
42	Willson Contreras, Beef	6	Two 2R HRs, SF, groundout RBI in 16-4 win v Otters

Grand slam home runs

<u>Gm</u>	<u>Batter</u>	<u>Opposing pitcher</u>
15	Austin Riley, Tsu	Max Scherzer, Beef; Tsunamis won 11-7, Riley with two HRs
33	JP Crawford, Tsu	n/a; Tsunamis defeated Whats 7-4
39	Matt Olson, Beef	Justin Steele, Otters; Otters won 5-4
59	Ronald Acuna, Ott	Jordan Montgomery, Beefers; Otters won 8-1

Back-to-back home runs

<u>Gm</u>	<u>Batters</u>	<u>Notes (all HRs against same pitcher listed, unless noted)</u>
13	Mike Trout, Alex Bregman, What	Michael King, Beefers; Whatevers won 4-1
51	Corey Seager, Ronald Acuna, Kyle Tucker, Ott	<i>n/a;</i> Otters beat Tsunamis 6-2 (<i>three HR back-to-back</i>)

Pinch hit home runs

<u>Gm</u>	<u>Batter</u>	<u>Opp pitcher</u>
3	Corbin Carroll, Ott	Michael King, Beefs; Otters won 7-3
10	Gleyber Torres, What	n/a; Whats won 6-2
43	Matt Olson, Beefs	Jordan Romano, Otters; Otters won 9-7
59	Corey Seager, Ott	Solo HR off Michael King, Beefs; Otters won 8-1
56	Vlad Guerrero, Jr., What	2R PH HR off Evan Phillips in 6-5 loss to Beefers

Four or more hits in one game

<u>Gm</u>	<u>Batter</u>	Notes
2	Brandon Nimmo, Dev	4-5, two doubles, two RBIs and BB in 16-2 Devils win over Beefers
5	Jose Ramirez, Beef	4-5, 2b, BB, 2 SB, 4 runs in 13-3 win over Whats
23	Christian Walker, What	5-5, three HR, double, seven RBIs in 14-5 Whatever win over Otters
41	Mookie Betts, Beef	4-5, HR, three singles, 3 runs in 5-2 win v Otters
47	Juan Soto, Tsu	4-5, leadoff HR, solo HR, both off Pablo Lopez in 8-7, 10-inning win v Beef
51	Nelson Velasquez, Tsu	4-5, three doubles, single, BB, 3 RBIs to lead Tsu to 15-1 win
53	Brandon Nimmo, Dev	4-4, double, 2 RBIs in 10-5 victory over Whatevers

Miscellaneous team

Gm

2 Taz Devils hit six home runs in 16-2 rout of Beefers; Alfonso and Devers hit two a	piece
---	-------

- 5 Beefers piled up **18 hits** in 13-3 win over Whatevers
- 21-24 **Whats totaled nine HR** and 16 XBH; **Otters had eight HR** and 14 XBH as Whats took 3 of 4 in series; Otter pitchers hit eight Whatever batters in the four games
- 34 Taz Devils scored **14 runs on 17 hits** in 14-2 lopsided win over Otters
- 35 Tsunamis scored **seven runs in first inning** enroute to 11-4 win at home over Whatevers
- 42 Beefers total **16 runs on 18 hits in** 16-4 win v Otters; team 5 HR, Willson Contreras, Matt Olson 2 HR each
- 45 Whatevers blasted Otters 13-5, **17 hits and five homers,** including three HRs by Shohei Ohtani
- 51 Tsunamis pounded Beefs 15-1 behind **17-hit attack** lead led by Nelson Velasquez, Austin Riley
- 54 Beefs hit **five HR in** 9-8 win over Tsu; Matt Olson hit two HR
- 62 Beefs hit **five HR in** 13-5 win over Whatevers; Julio Rodriguez 2 HR, Mookie Betts leadoff HR, Matt Olson 3R HR
- 76 Devils pounded out **five HR** in 8-5 win over Whats; Xander Bogaerts hit two HR

Miscellaneous individual

Gm ‡	ŧ
------	---

2 Devils 3b Rafael Devers reached base five times in 16-2 win over Be

- 9-12 Tsu 3b Austin Riley **hit five HRs in four-game series** v Whatevers; teams split 2-2
- 15 Whatevers scored nine runs enroute to 14-7 win over Tsunamis
- 25-26 What OF Luke Raley was HBP three times in two games as the Whats swept their home-and-away v Beefs
- 43-44 Corey Seager, Otters, reached base seven consecutive times as Otters won final two games of series v Beefs
 - 51 Juan Soto, Tsunamis, walked five times and singled in 15-1 win over Beefs, scored four runs
 - 68-70 Otter SS Corey Seager hit four home runs in three games as the Otters completed four-game sweep v Devils

Nine	Nine or more strikeouts in one game							
<u>Gm</u>	<u>Pitcher</u>	<u>Ks</u>	Notes					
7	Clayton Kershaw, Dev	11	Kershaw combined with relievers for win over Whatevers					
8	Gerritt Cole, Dev	12	Lost to Whatevers 6-2					
10	Spencer Strider, Dev	11	Recorded 11 of 15 outs via strikeout in 7-3 win v What					
11	Eduardo Rodriguez, Beef	9	Nine strikeouts in 6.3 IP, but lost to Gerritt Cole, Devils					
14	Jordan Montgomery, Beef	9	Threw eight shutout innings, allowed only 3 hits in 3-0 win v Devils					

Nine or more strikeouts in one game - continued

iiiiic c	n more sermeoues in one gume	continueu	
<u>Gm</u>	<u>Pitcher</u>	<u>Ks</u>	Notes
45	Jordan Montgomery, Beef	9	Beat Whats 4-2; went seven innings, six hits, 2 run, walked only one
49	Bailey Ober, Tsu	9	Fanned nine in six innings; gave up 4 runs; Tsu won 7-6 in 12 innings
56	Sonny Gray, Beef	9	Lost 3-1 to Tsunamis; 7 IP, gave up only 4 hits, 2 runs
60	Aaron Civale, Beef	9	Fanned nine in 5.2 IP, gave up three runs; Beefs won 6-5
75	Jordan Montgomery, Bfr	10	Lost to Devils 6-3, gave up five runs in 6.7 innings in 6-3 loss

		OAP	BA scores	2024 Firs	t half	
Gm	Beef	ers	Ot	ters	Tsun	amis
1	Devils	2-3	Beefers	3-5	Beefers	5-2
2	at Devils	2-16	Beefers	1-0	Beefers	5-0
3	at What	9-5	Beefers	7-3	Beefers	6-1
4	at What	2-6	Beefers	3-2	Beefers	0-6
5	at What	13-3	at What	6-1	at Otters	6-3
6	at What	1-0	at What	3-4	at Otters	0-6
7	at Otters	5-3	at What	2-5	at Otters	6-2
8	at Otters	0-1	at What	7-1	at Otters	5-3
9	at Otters	3-7	Tsu	3-6	Whatevers	9-7 (10)
10	at Otters	2-3	Tsu	6-0	Whatevers	3-1
11	at Devils	2-3	Tsu	2-6	Whatevers	7-14
12	at Devils	6-3	Tsu	3-5	Whatevers	1-3
13	at Devils	8-2	at Devils	3-8	at Beefers	6-4
14	at Devils	3-0	at Devils	3-2	at Beefers	4-2
15	at Tsu	2-5	at Devils	2-1	at Beefers	11-7
16	at Tsu	0-5	at Devils	6-2	at Beefers	7-6
17	at Tsu	1-6	at Beefers	1-5	Devils	4-8
18	at Tsu	6-0	at Beefers	10-1	Devils	6-4
19	What	2-8	at Beefers	6-3	Devils	2-1 (11)
20	What	6-1	at Beefers	3-4	Devils	1-2
21	What	1-7	Tsu	2-4	at Otters	4-2
22	What	5-8	at Tsu	1-10	Otters	10-1
23	Tsu	4-6	What	3-6	Beefers	3-2
24	Tsu	2-4	What	5-6	at Beefers	7-2
25	Tsu	7-11	What	5-14	Otters	10-6
26	Tsu	6-7	What	7-4	Otters	3-4
27	Otters	5-1	at Tsu	6-10	Otters	1-7
28	Otters	1-10	at Tsu	4-3	Otters	2-3 (11)
29	Otters	3-6	at Tsu	7-1	at Devils	3-4
30	Otters	4-3	at Tsu	3-2 (11)	Devils	0-4
31	at Tsu	2-3	at Beefers	5-4	at What	3-1
32	Tsu	2-7	Beefers	7-6	at What	1-8
33	at What	4-9	at What	3-6	at What	7-4
34	What	0-6	What	9-5	at What	9-6
35	Devils	5-3	at Devils	10-2	What	11-4
36	Devils	6-7	Devils	6-0	at What	3-6
37	Devils	2-7	Devils	4-3	at Devils	9-8
38	Devils	0-7	Devils	2-14	at Devils	3-5
39	Otters	4-5	Devils	8-4	at Devils	7-5
40	at Otters	6-7	Devils	0-2	at Devils	1-7
	Home	4-16	Home	10-10	Home	11-9
	Away	8-12	Away	12-8	Away	14-6
	1st Half	12-28	1st Half	22-18	1st Half	25-15

			024 First h	
lame	Taz	Devils	W	atevers
1	at Beefers	3-2	Beefers	5-9
2	Beefers	16-2	Beefers	6-1
3	Beefers	3-2	Beefers	3-13
4	Beefers	3-6	Beefers	0-1
5	Beefers	2-8	at Otters	1-6
6	Beefers	0-3	at Otters	4-3 (11)
7	at What	2-0	at Otters	5-2
8	at What	2-6	at Otters	1-7
9	at What	12-10	Devils	0-2
10	at What	7-3	Devils	6-2
11	Otters	8-3	Devils	10-12
12	Otters	2-3	Devils	3-7
13	Otters	1-2	at Tsu	7-9 (10)
14	Otters	2-6	at Tsu	1-3
15	at Tsunamis	8-4	at Tsu	14-7
16	at Tsunamis	4-6	at Tsu	3-1
17	at Tsunamis	1-2 (11)	at Beefers	8-2
18	at Tsunamis	2-1	at Beefers	1-6
19	at Beefers	3-5	at Beefers	7-1
20	at Beefers	7-6	at Beefers	8-5
21	at Beefers	7-2	Otters	6-2 (10)
22	at Beefers	7-0	Otters	6-5
23	Tsu	4-3	Otters	14-5
24	at Tsu	4-0	Otters	4-7
25	What	5-7 (10)	Beefers	9-4
26	at What	0-3	at Beefers	6-0
27	What	4-6	Otters	6-3
28	What	6-1	at Otters	5-9
29	What	0-8	at Devils	6-4
30	What	1-5	at Devils	1-6
31	Otters	2-10	at Devils	8-0
32	at Otters	0-6	at Devils	5-1
33	at Otters	3-4	at Devils	7-5 (10)
34	at Otters	14-2	Devils	3-0
35	at Otters	4-8	Tsu	1-3
36	at Otters	2-0	Tsu	8-1
37	Tsunamis	8-9	Tsu	4-7
38	Tsunamis	5-3	Tsu	6-9
39	Tsunamis	5-7 (10)	at Tsu	4-11
40	Tsunamis	7-1	Tsu	6-3
	Home	7-13	Home	10-10
	Away	12-8	Away	12-8
	1st Half	19-21	1st half	22-18

		OAPE	BA scores 2	2024 Seco	nd half	
Gm	Bee	efers	Ot	ters	Ts	sunamis
41	at Otters	5-2	Beefers	2-5	Otters	8-6
42	at Otters	16-4	Beefers	4-16	Otters	2-6
43	at Otters	7-9	Beefers	9-7	Otters	2-6
44	at Otters	2-5	Beefers	5-2	Otters	7-14
45	at What	4-2	at What	5-13	Beefers	6-2
46	at What	3-4	at What	2-1	Beefers	6-3
47	at What	1-4	at What	4-3	Beefers	8-7 (10)
48	at What	0-5	at What	10-2	Beefers	0-4
49	at Tsu	2-6	at Tsu	6-8	at Beefers	7-6 (12)
50	at Tsu	3-6	at Tsu	6-2	at Beefers	8-9
51	at Tsu	7-8 (10)	at Tsu	6-2	at Beefers	15-1
52	at Tsu	4-0	at Tsu	14-7	at Beefers	3-1
53	Tsu	6-7 (12)	at Devils	9-6	Beefers	6-1
54	Tsu	9-8	at Devils	13-2	at Beefers	4-2
55		1-15		3-1	What	4-3
56	Tsu Tsu	1-13	at Devils at Devils	0-3	What	3-0
57						
58	at Tsu Tsu	1-6	Devils	5-3 5-1	What What	<u>0-8</u> 7-5
59	What	2-4	at Devils			
60		6-7	at Beefers	8-1	What	1-2 (12)
61	What	6-5	at Beefers	5-3	at What	4-1
62	What	12-3	at Beefers	2-3	at What	5-6
63	What	13-2	at Beefers	4-1	at What	7-6
64	What	6-3	What	10-3	at What	4-2
65	at What	4-0	What	8-2	at What	8-4
	at Devils	6-3	What	5-3	at Devils	3-4
66	at Devils	1-3 (11)	What	8-7	at Devils	4-1
67	at Devils	3-6	Devils	8-4	at Devils	3-4
68	at Devils	4-6	Devils	5-2	at Devils	4-6
69	at Devils	3-2	Devils	3-2 (10)	Devils	5-11
70	Devils	7-6	Devils	14-3	Devils	2-7
71	Otters	1-8	Tsu	8-7	Devils	3-2
72	Otters	3-5	Tsu	7-6	Devils	11-10
73	Otters	3-2	Tsu	7-5	Devils	6-1
74	Otters	1-4	Tsu	6-2	at Devils	1-7
75	Devils	3-6	Beefers	5-3	at Otters	7-8
76	Devils	1-4	at Beefers	4-3	at Otters	6-7
77	Devils	5-9	Tsu	3-2	at Otters	5-7
78	Devils	5-4	at Tsu	4-3	at Otters	2-6
79	at Otters	3-5	What	1-5	at Otters	2-3
80	Otters	3-4	at What	4-5	Otters	3-4
	2nd half	15-25	2nd half	32-8	2nd half	20-20
	Home	8-12	Home	17-3	Home	11-9
	Away	7-13	Away	15-5 22-8	Away	9-11
	Season	27-53	Season	32-8	Season	20-20

	OAPB	A scores 20	24	4 Second ha	lf
Game	Taz Devils			What	evers
41	Beefers	1-2		Beefers	2-4
42	Beefers	3-1 (11)		Beefers	4-3
43	Beefers	6-3		Beefers	4-1
44	Beefers	6-4		Beefers	5-0
45	Otters	6-9		Otters	13-5
46	Otters	2-13		Otters	2-4
47	Otters	1-3		Otters	3-4
48	Otters	3-0		Otters	2-10
49	at Otters	2-3		at Tsu	3-4
50	Otters	1-5		at Tsu	0-3
51	at Beefers	2-3		at Tsu	8-0
52	Beefers	6-7		at Tsu	5-7
53	What	10-5		at Tsu	2-1 (12)
54	What	7-6		Tsunamis	1-4
55	What	3-4		at Beefers	7-6
56	What	5-1		at Beefers	5-6
57	at Beefers	6-3		at Beefers	3-12
58	at Beefers	4-1		at Beefers	2-13
59	at Beefers	9-5		Beefers	3-6
60	at Beefers	4-5		at Beefers	0-4
61	Tsunamis	4-3		at Devils	5-10
62	Tsunamis	1-4		at Devils	6-7
63	Tsunamis	3-2		at Devils	4-3
64	Tsunamis	6-4		at Devils	1-5
65	at Tsunamis	5-11		at Otters	3-10
66	at Tsunamis	7-2		at Otters	2-8
67	at Tsunamis	2-3		at Otters	3-8
68	at Tsunamis	10-11		at Otters	7-8
69	at Tsunamis	1-6		Tsunamis	6-5
70	Tsunamis	7-1		Tsunamis	6-7
71	at Otters	4-8		Tsunamis	2-4
72	at Otters	2-5		Tsunamis	4-8
73	at Otters	2-3 (10)		Devils	3-8
74	at Otters	3-14		Devils	5-8
75	at What	8-3		Devils	3-2
76	at What	8-5		Devils	2-0
77	at What	2-3		Devils	6-0
78	at What	0-2		at Devils	6-0
79	at What	0-6		at Otters	5-1
80	What	0-6		Otters	5-4
	2nd half	18-22		2nd half	15-25
	Home	11-9		Home	9-11
	Away	7-13		Away	6-14
				Season	37-43

	OAPBA	2024	-	40
--	-------	------	---	----

				5	eries Summary 202	4					
Otters	1st	half	1st cur	nulative	Otters	2nd	Half	2nd cu	mulative	Cum	lative
1st half	W	L	. W .	÷ £ –	2nd half	w	1	W	L	W	L
Beefers (4)	3	1	3	1	Beefers (4)	2	2	2	2	24	20
at Whatevers (4)	2	2	5	3	at Whatevers (4)	3	1	5	3	27	21
Tsunamis (4)	1	3	6	6	at Tsunamis (4)	3	1	8	4	30	22
at Taz Devils (4)	3	1	9	7	at Taz Devils (4)	3	1	11	5	33	23
at Beefers (4)	2	2	11	9	Taz Devils (1)	1	0	12	5	34	23
Tsunamis (1)	0	1	11	10	at Taz Devils (1)	1	0	13	5	35	23
at Tsunamis (1)	0	1	11	11	at Beefers (4)	3	1	16	6	38	24
Whatevers (4)	1	3	12	14	at Whatevers (4)	4	0	20	6	42	24
at Tsunamis (4)	3	1	15	15	Taz Devils (4)	4	0	24	6	46	24
at Beefers (1)	1	0	16	15	Tsunamis (4)	4	0	28	6	50	24
Beefers (1)	1	0	17	15	Beefers (1)	1	0	29	6	51	24
at Whatevers (1)	0	1	17	16	at Beefers (1)	1	0	30	6	52	24
Whatevers (1)	1	0	18	16	Tsunamis (1)	1	0	31	6	53	24
at Taz Devils (1)	1	0	19	16	at Tsunamis (1)	1	0	32	6	54	24
Taz Devils (1)	1	0	20	16	at Whatevers (1)	0	1	32	7	54	25
Taz Devils (4)	2	2	22	18	Whatevers (1)	0	1	32	8	54	26
	22	18	22	18		32	8	32	8	54	26

Tsunamis	1st	half	1st cur	nulative	Tsunamis	2nd	Half	2nd cu	mulative	Cum	lative
1st half	W	L	w	L DE L	2nd half	w	L	W	. <u>(</u>	W	101
Beefers (4)	3	1	3	1	Otters (4)	1	3	1	3	26	18
at Otters (4)	3	1	6	2	Beefers (4)	3	1	4	4	29	19
Whatevers (4)	2	2	8	4	at Beefers (4)	3	1	7	5	32	20
Taz Devils (4)	2	2	10	6	Beefers (1)	1	0	8	5	33	20
at Beefers (4)	4	0	14	6	at Beefers (1)	1	0	9	5	34	20
at Otters (1)	1	0	15	6	Whatevers (4)	3	1	12	6	37	21
Otters (1)	1	0	16	6	Whatevers (1)	0	1	12	7	37	22
Beefers (1)	1	0	17	6	at Whatevers (1)	1	0	13	7	38	22
at Beefers (1)	1	0	18	6	at Whatevers (4)	3	1	16	8	41	23
Otters (4)	1	3	19	9	at Taz Devils (4)	1	3	17	11	42	26
at Taz Devils (1)	0	1	19	10	Taz Devils (4)	2	2	19	13	44	28
Taz Devils (1)	0	1	19	11	Taz Devils (1)	1	0	20	13	45	28
at Whatevers (4)	3	1	22	12	at Taz Devils (1)	0	1	20	14	45	29
Whatevers (1)	1	0	23	12	Otters (4)	0	4	20	18	45	33
at Whatevers (1)	0	1	23	13	at Otters (1)	0	1	20	19	45	34
at Taz Devils (4)	2	2	25	15	Otters (1)	0	1	20	20	45	35
	25	15	25	15		20	20	20	20	45	35

				5	Series Summary 202	4				_	
Whatevers	1st half		1st cumulative Whatevers			2nd half		2nd cumulative		Cumulative	
1st half	w	L	W	L	2nd half	W	L	W	L	W	L.
Beefers (4)	1	3	1	3	Beefers (4)	3	1	3	1	25	19
Otters (4)	2	2	3	5	Otters (4)	1	3	4	4	26	22
Taz Devils (4)	1	3	4	8	at Tsunamis (4)	1	3	5	7	27	25
at Tsunamis (4)	2	2	6	10	at Tsunamis (1)	1	0	6	7	28	25
at Beefers (4)	3	1	9	11	Tsunamis (1)	0	1	6	8	28	26
at Otters (4)	3	1	12	12	at Beefers (4)	1	3	7	11	29	29
Beefers (1)	1	0	13	12	Beefers (1)	0	1	7	12	29	30
at Beefers (1)	1	0	14	12	at Beefers (1)	0	1	7	13	29	31
Otters (1)	1	0	15	12	at Taz Devils (4)	1	3	8	16	30	34
at Otters (1)	0	1	15	13	at Otters (4)	0	4	8	20	30	38
at Taz Devils (1)	1	0	16	13	Tsunamis (4)	1	3	9	23	31	41
Taz Devils (1)	1	0	17	13	Taz Devils (4)	2	2	11	25	33	43
at Taz Devils (4)	3	1	20	14	Taz Devils (1)	1	0	12	25	34	43
Tsunamis (4)	1	3	21	17	at Taz Devils (1)	1	0	13	25	35	43
at Tsunamis (1)	0	1	21	18	at Otters (1)	1	0	14	25	36	43
Tsunamis (1)	1	0	22	18	Otters (1)	1	0	15	25	37	43
	22	18	22	18		15	25	15	25	37	43

				S	eries Summary 202	4					
Taz Devils	1st	half	1st cumulative		Taz Devils	2nd Half		2nd cumulative 2024 cumulative			
1st half	w	L	W	L.	2nd half	W	L	W	£	W	L.
at Beefers (1)	1	0	1	0	Beefers (4)	3	1	3	1	22	22
Beefers (1)	1	0	2	0	Otters (4)	1	3	4	4	23	25
Beefers (4)	1	3	3	3	at Otters (1)	0	1	4	5	23	26
at Whatevers (4)	3	1	6	4	Otters (1)	0	1	4	6	23	27
Otters (4)	1	3	7	7	at Beefers (1)	0	1	4	7	23	28
at Tsunamis (4)	2	2	9	9	Beefers (1)	0	1	4	8	23	29
at Beefers (4)	3	1	12	10	at Beefers (4)	3	1	7	9	26	30
at Tsunamis (1)	1	0	13	10	Whatevers (4)	3	1	10	10	29	31
Tsunamis (1)	1	0	14	10	Tsunamis (4)	3	1	13	11	32	32
Whatevers (4)	0	1	14	11	at Tsunamis (4)	1	3	14	14	33	35
at Whatevers (1)	0	1	14	12	at Tsunamis (1)	0	1	14	15	33	36
Whatevers (4)	1	3	15	15	at Tsunamis (1)	1	0	15	15	34	36
Otters (1)	0	1	15	16	at Otters (4)	1	3	16	18	35	39
at Otters (1)	0	1	15	17	at Whatevers (4)	2	2	18	20	37	41
at Otters (4)	2	2	17	19	at Whatevers (1)	0	1	18	21	37	42
Tsunamis (4)	2	2	19	21	Whatevers (1)	0	1	18	22	37	43
	19	21	19	21		18	22	18	22	37	43

Beefers	1st half		1st cumulative		Beefers	2nd Half		2nd cumulative		2024 cumulative	
1st half	w	L	W	L	2nd half	w	L	W	1	W	L.
Taz Devils (1)	0	1	0	1	at Otters (4)	2	2	2	2	14	30
at Taz Devils (1)	0	1	0	2	at Whatevers (4)	1	3	3	5	15	33
at Whatevers (4)	3	1	3	3	at Tsunamis (4)	1	3	4	8	16	36
at Otters (4)	1	3	4	6	Tsunamis (4)	1	3	5	11	17	39
at Taz Devils (4)	3	1	7	7	at Tsunamis (1)	0	1	5	12	17	40
at Tsunamis (4)	1	3	8	10	Tsunamis (1)	0	1	5	13	17	41
Whatevers (4)	1	3	9	13	Whatevers (4)	3	1	8	14	20	42
Tsunamis (4)	0	4	9	17	Whatevers (1)	1	0	9	14	21	42
Otters (4)	2	2	11	19	at Whatevers (1)	1	0	10	14	22	42
at Tsunamis (1)	0	1	11	20	at Taz Devils (4)	1	3	11	17	23	45
Tsunamis (1)	0	1	11	21	at Taz Devils (1)	1	0	12	17	24	45
at Whatevers (1)	0	1	11	22	Taz Devils (1)	1	0	13	17	25	45
Whatevers (1)	0	1	11	23	Otters (4)	1	3	14	20	26	48
Taz Devils (4)	1	3	12	26	Taz Devils (4)	1	3	15	23	27	51
Otters (1)	0	1	12	27	at Otters (1)	0	1	15	24	27	52
at Otters (1)	0	1	12	28	Otters (1)	0	1	15	25	27	53
	12	28	12	28		15	25	15	25	27	53

	0	APBA Champions	1988-2024	, 37 sea	asons
Year	World Series	Manager	W-L	Pct.	Best regular season record
1988	Highlanders 3, Metros 0	Joel Prinsell	31-29	0.517	Metros 36-24, .600
1989	Metros 4, Platoon 2	Bryant Applegate	34-38	0.472	Highland, Platoon 38-34, .528
1990	Platoon 4, Highlanders 2	Joe Passiatore	46-27	0.630	Platoon 46-27, .630
1991	Highlanders (no series)	Joel Prinsell	46-27	0.630	Highlanders 46-27 .630
1992	Metros (no series)	Bryant Applegate	46-27	0.630	Metros 46-27 .630
1993	Platoon 4, Highlanders 2	Joe Passiatore	45-35	0.562	Highlanders 52-28 .650
1994	Platoon 4, Metros 1	Joe Passiatore	43-37	0.537	Platoon 43-37 .537
1995	Taz Devils 4, Metros 1	Dave Larson	42-38	0.525	Metros 43-34 .557
1996	Taz Devils (no series)	Dave Larson	50-30	0.625	Taz Devils 50-30 .625
1997	Platoon 4, Beefers 2	Joe Passiatore	47-35	0.573	Beefers 54-28 .659
1998	Highlanders 4, Platoon 1	Joel Prinsell	57-23	0.713	Highlanders 57-23 .713
1999	Highlanders 4, Platoon 3	Joel Prinsell	53-28	0.654	Highlanders 53-28 .654
2000	Taz Devils 4, Highlanders 1	Dave Larson	52-32	0.618	Highlanders 54-31 .635
2001	Platoon 4, Taz Devils 3	Joe Passiatore	51-33	0.607	Taz Devils 58-26 .690
2002	Highlanders 4, Monsters 1	Joel Prinsell	50-34	0.595	Highlanders 50-34 .595
2003	Taz Devils 4, Merchantainers 1	Dave Larson	56-29	0.659	Taz Devils 56-29 .659
2004	Taz Devils 4, Road Warriors 2	Dave Larson	46-38	0.548	Whatevers 50-34 .595
2005	Travelers 4, Taz Devils 0	Walt Taylor	46-38	0.548	Taz Devils 49-35 .583
2006	W'tevers 4, Gashouse Gang 1	Walt Taylor	52-32	0.619	Whatevers 52-32 .619
2007	Whatevers 4, Platoon II 3	Walt Taylor	51-33	0.607	Platoon II 58-26 .690
2008	Platoon (II) 4, Whatevers 1	Joe Passiatore	47-37	0.560	Whatevers 56-28, .667
2009	Platoon (II) 4, Beefers 1	Joe Passiatore	56-30	0.651	Platoon, Devils, 56-30, .651
2010	Platoon (II) 4, Whatevers 2	Joe Passiatore	54-30	0.643	Whatevers, 59-25, .702
2011	Platoon (II) 4, Taz Devils 1	Joe Passiatore	48-32	0.600	Taz Devils 54-26, .700
2012	Platoon (II) 4, Beefers 2	Joe Passiatore	48-32	0.600	Platoon, 48-32, .600
2013	Platoon (II) 4, Whatevers 3	Joe Passiatore	44-36	0.550	Taz Devils, 50-30, .625
2014	Beefers 4, Otters 0	Rod Caborn	43-35	0.551	Taz Devils, 46-32, .590
2015	Otters (no series)	Jonathan Stilwell	55-25	0.688	Otters 55-25, .688
2016	Whatevers (no series)	Walt Taylor	47-33	0.588	Whatevers 47-33, .588
2017	Taz Devils 4, Otters 2	Dave Larson	49-32	0.605	Taz Devils, 49-32, .605
2018	Otters (no series)	Jonathan Stilwell	50-30	0.625	Otters 50-30, .625
2019	Taz Devils (no series)	Dave Larson	54-26	0.675	Taz Devils, 54-26, .675
2020	Otters 4, , Tsunamis 3	Jonathan Stilwell	49-31	0.613	Otters 49-31, .613
2021	Beefers 4 , Tsunamis 1	Rod Caborn	46-35	0.568	Beefers 46-35, .568
2022	Otters 4, Taz Devils 1	Jonathan Stilwell	35-45	0.438	Taz Devils, 42-38, .525
2023	Whatevers 4, Tsunamis 2	Walt Taylor	49-31	0.613	Whatevers 49-31, .613
2024	Otters 4, , Tsunamis 3	Jonathan Stilwell	54-26	0.675	Otters 54-26, .675

	Franchise Championship Summary
Platoon (II) 7	2005 as Travelers (Walt Taylor); 2008-13 (6) as Platoon II (Joe Passiatore)
Taz Devils 7	All under Dave Larson (1995, 1996, 2000, 2003, 2004, 2017, 2019)
Highlanders 5	All under Joel Prinsell (1988, 1991, 1990, 1999, 2002)
Platoon 5	All under Joe Passiatore (1990, 1993, 1994, 1997, 2001)
Whatevers 6	1989, 1992 as Metros (Applegate); '06,'07, '16. '23 as Whatevers (Taylor)
Otters 5	2015, 2018, 2020, 2022, 2024 (Jonathan Stilwell)
Beefers 2	2014, 2021 (Rod Caborn)
	Manager Championship Summary
Joe Passiatore 11	Original Platoon five championships; Platoon II six championships
Dave Larson 7	Taz Devils, seven championships
Joel Prinsell 5	Highlanders, five championships
Walt Taylor 5	Whats five championships; Travelers (later Platoon II) one championship
Jonathan Stilwell 5	Otters, five championships (2015, 2018, 2020, 2022, 2024)
Bryant Applegate 2	Metros (now Whatevers) two championships (1989, 1992)
Rod Caborn 2	Took 24 seasons to record first championship (2014)